Breeding and Training Dwarf Sour Cherries



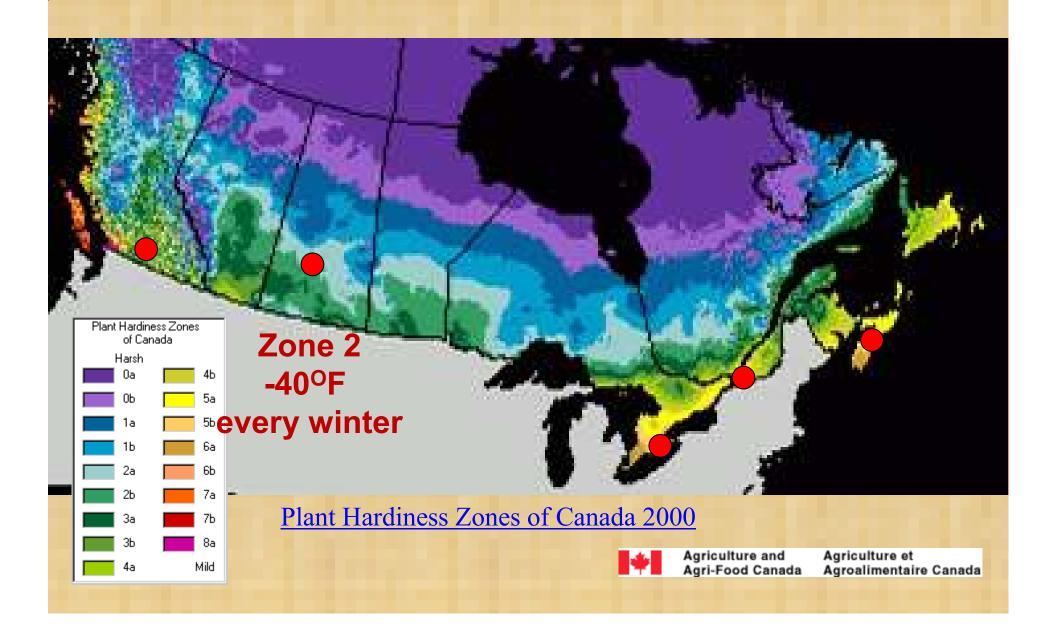
Dr. Bob Bors
Department of
Plant Sciences



Outline of talk

- Introduction
- Breeding Program
 - History
 - Our goals & methods
 - Our Varieties
- Training
 - Harvester types
 - Establishment & Pruning
 - Growth and Production
- Conclusion

Fruit Breeding in Canada






Fruit Program Field Plots (started in 1920) Haskap Haskap Haskap Apples Misc. S'toons Haskap © 2007 Europa Technologies Image © 2007 DigitalGlobe Streaming ||||||| 100%

Outline of talk

- Introduction
- Breeding Program
 - History
 - Our goals & methods
 - Our Varieties
- Training
 - Harvester types
 - Establishment & Pruning
 - Growth and Production
- Conclusion

'New' Prairie Sour Cherries 70 Years in the making




Les Kerr

- Shelterbelt breeder for Feds
- Began crosses in early 1940's
- Hybridized Mongolian with Tart Cherries
- Bulk Pollen and distribution of seedlings to farmers
- No Records
- Bequeathed germplasm to U of SK in 1982


'New' Prairie Sour Cherries 70 Years in the making

- Hort Professor at U of SK
- 1968 Obtained 'Mongolian' (hybrid?) Cherries from Siberian Botanical Gardens
- 2 generations of mass selection
- Retired 1982



Stewart Nelson

'New' Prairie Sour Cherries 70 Years in the making



Cecil Stushnoff

- Hort Dept. Head, physiology of cold hardiness
- 1983 Obtained germplasm from Ontario, Minnesota, to cross with Uof Sk and Kerr's Mongolian cherries
- Left in 1989

70 Years in the making




Rick Sawatzky

- Head Technician Fruit Program, 1971-present
- Continued making crosses after Dr. Stushnoff left
- Emphasis on fruit size and quality
- Also breeding apples, pears, hazelnuts



1971 - present



New Prairie Sour Charties 70 Years in the making




Bob Bors

- Started in 1999
- Head of Fruit Program
- Arrived as the second 'family' of dwarf sour cherries was beginning to bear fruit
- Emphasized cherry breeding


eeirred Juur Cherries

70 Years in the making



Les Kerr


1940 · 1982



1968-1982

Stewart Nelson

Cecil Stushnoff 1983-1989



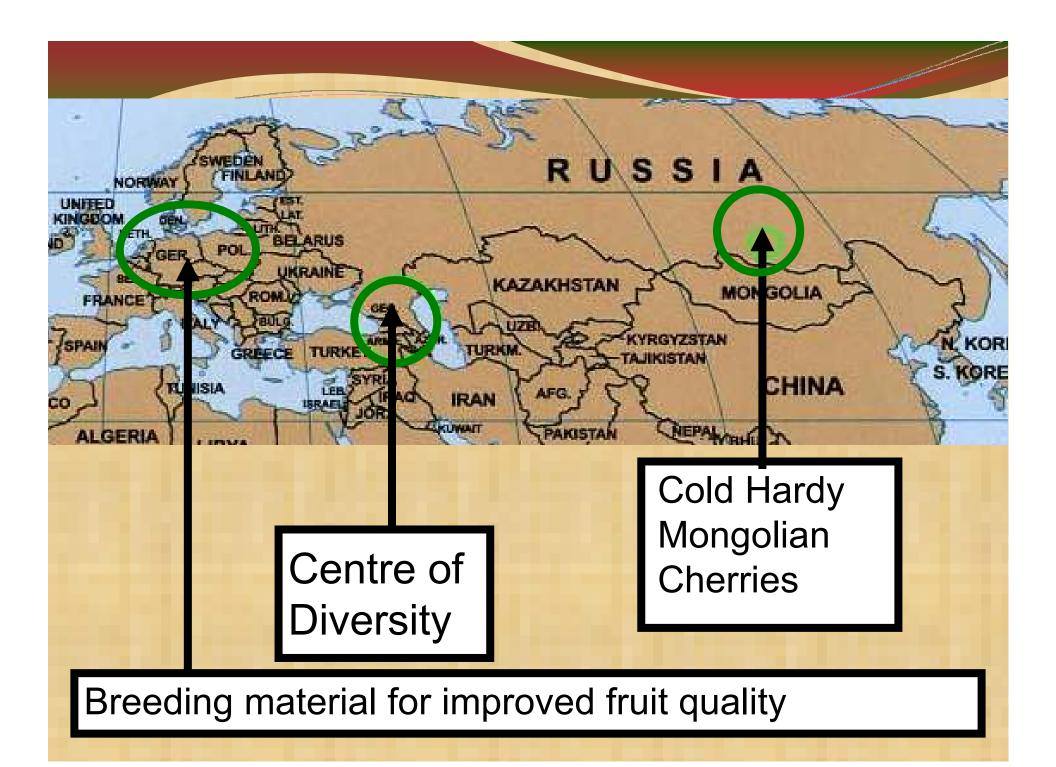
Rick

Bob



Outline of talk


- Introduction
- Breeding Program
 - History
 - Our goals & methods
 - Our Varieties
- Training
 - Harvester types
 - Establishment & Pruning
 - Growth and Production
- Conclusion



current varieties (1990's Breeding)

- Thousands of 'Improved Mongolian' cherries seedlings distributed
- Only best 2 mongolians used in breeding
- Pure Sour Cherry Cultivars:
 - North Star
 - Cicanski Rubin
 - Planteskole og Frohandel
 - Kelleris 14
 - Note: others used but progeny not selected

Pure Sour Cherries



3 Types of sour cherries on the prairie

1/4th Mongolian (U of S hybrids)







Hardy

Commercialization

- Mechanical harvesting
- Tissue culture
- Grower manual
- Extension



DWARF SOUR CHERRIES

A Guide for Commercial Production





Bob Bors and Linda Matthews

Selection for Mechanical harvesting & processing









For Upright harvesters

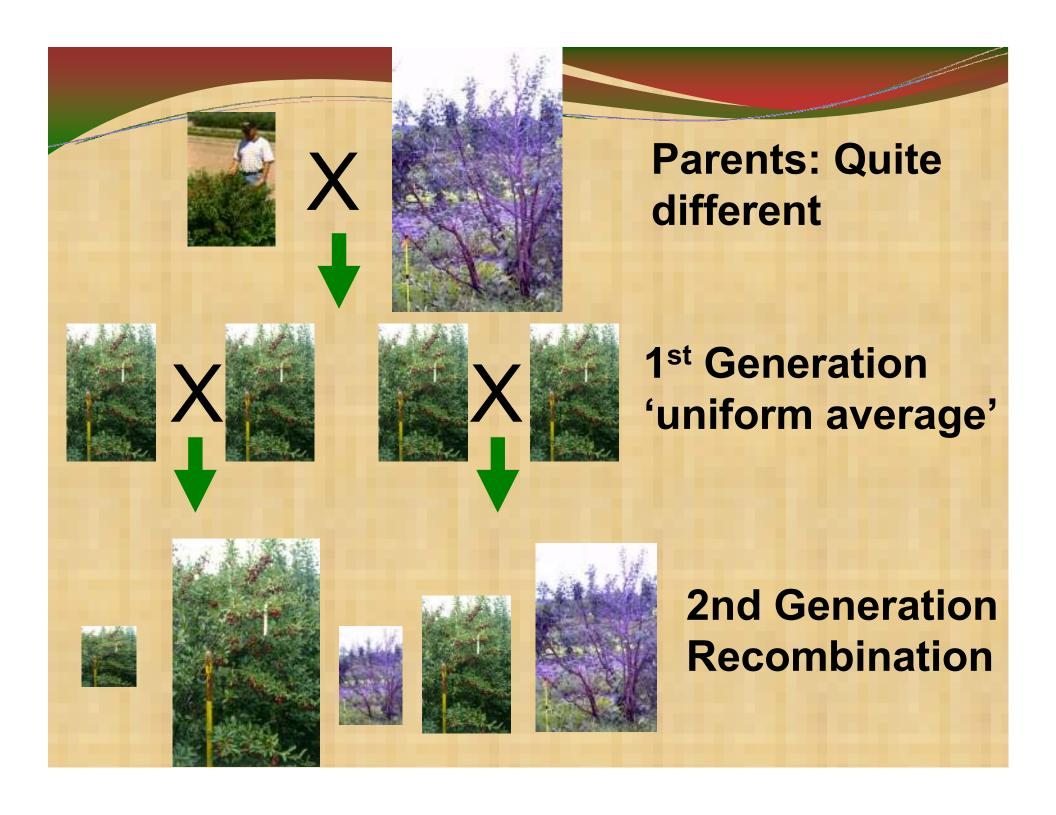
- Low Suckering
- Upright Growth





Future varieties (2000's Breeding)

- 3000 'Improved Mongolian' seedlings evaluated,
 ~seeds grown from best 25
- Obtained 10 more Sour Cherry Cultivars
 - U of Guelph
 - Cross with Mongolian pollen
- Intercross the above hybrids



2nd Generation Recombination

Susceptible

Resistant

Firm





Suckers

Dark



Soft

Not adapted

Sour



Large Fruit

Weeping

Sweet

tall

Bitter

Upright

Small fruit

Short

Cold Hardy

Current Selection For Sideways harvesters

- Multiple trunks
- Suckering OK
- Spreading growth
- Small diameter, flexible branches

Current Selection For Sideways harvesters

- •Why?
- Harvester of choice for Saskatoon and Haskap Growers
- Less Fruit Damage
- Less Pruning required

August July June Haskap

Saskatoons

(Blue Honeysuckles)

Sour Cherries

Project for 2010 develop a maturity index for each of our Romance Cherries

Sweet Cherry Maturity Index

1
2
3
4
5

Developed by Michigan State University Agricultural Engineering Department. Manufactured by Colorcurve Systems, Inc. Farrall Hall, Michigan State University E. Lansing, MI 48824 (517) 353-4517



Quality at harvest time 4 varieties

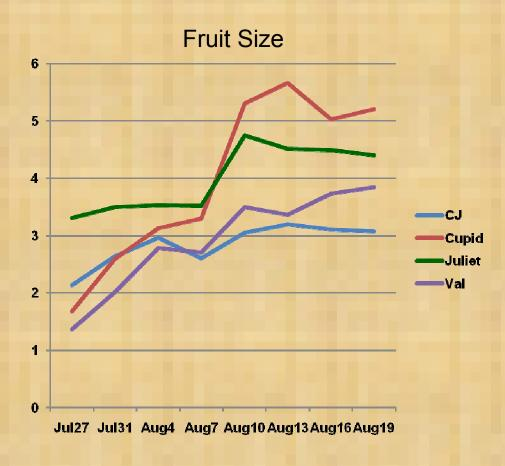






Cherry Quality Thesis Trung Le

- CJ and most of Romance series
- Timed harvest of cherries
 - Every 3 or 4 day harvested for 8 times
- Measured Sugar, pH, total acidity, colour, sugar, fruit size,pit size.
- When is the optimum time to harvest?





Outline of talk

- Introduction
- Breeding Program
 - History
 - Our goals & methods
 - Our Varieties
- Training
 - Harvester types
 - Establishment & Pruning
- Conclusion

Cherries differ from Montmorency?

- Genetically Dwarf, on their own roots
 - 8 ft tall or so
- Most are dark
- Sweeter (Saskatchewan environment?)
 - Normal Year: 16-21 Brixs
 - Cold Year: 15-17 Brixs
- Survives in Hardiness Zone 2

Dark Cherries selected in breeding

- Focus on less traditional markets
- Darker juice
- Higher anthocyanins





Juice extracted by freeze/thaw

undiluted 50% 25% 5%

Carmine Jewel

Cranberry (all 4 cups are full strength for comparison)

Evans





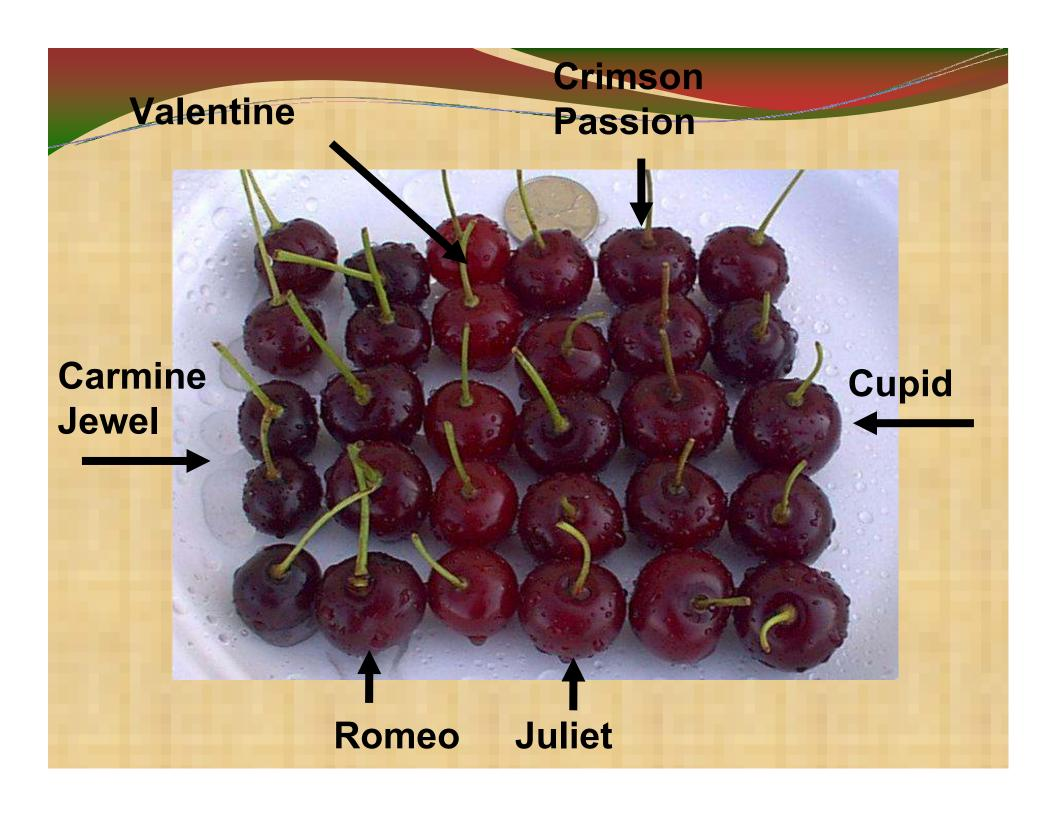
Our Varieties

- 1999 Carmine Jewel
 - Most widely planted
 - Currently is in production
- 2003
 - 5 numbered selections released for testing
 - Later became the Romance series:
 - Romeo, Juliet, Cupid, Valentine, Crimson Passion
- Canadian nurseries can't ship to USA
 - Against their contracts
 - Don't have virus-free certified material

Differences between our cherry varieties


- Cold hardiness
- Flavour
- Tree size
- Fruit and juice colour
- Time of ripening

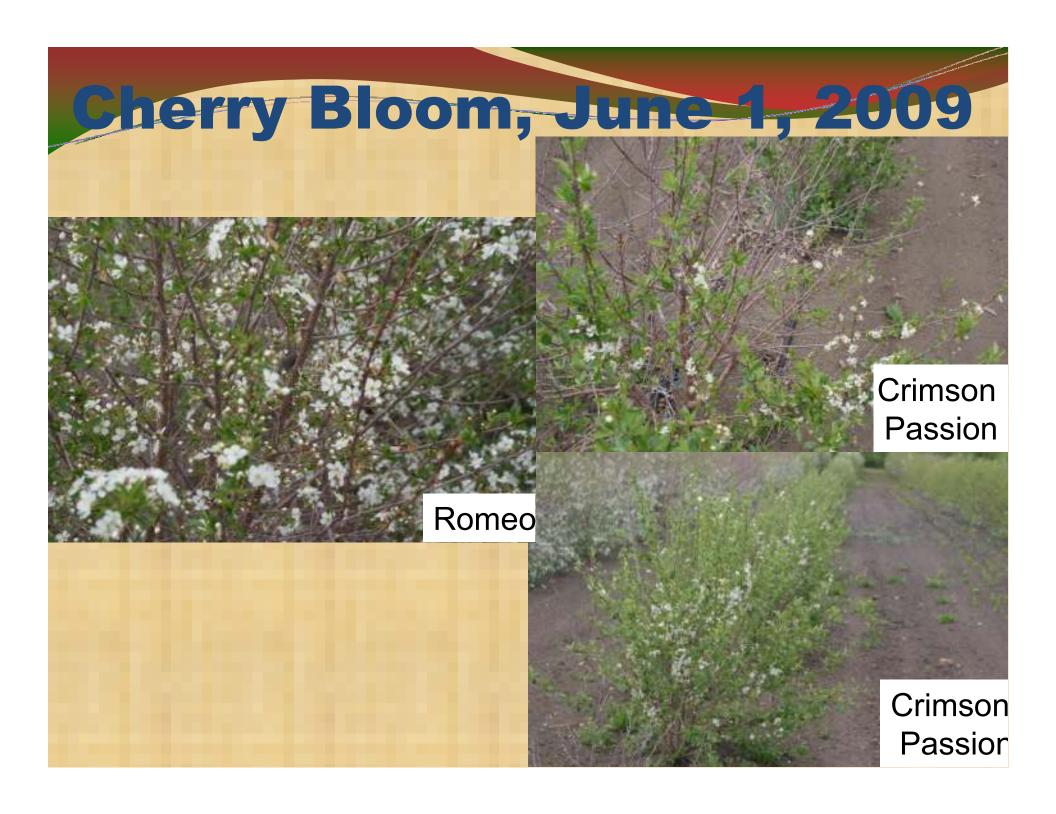





Spring 2009 Observations at U of SK

- No Winter Damage:
 - Cupid
 - St. Valentine
 - Juliet
- Slight Damage:
 - Carmine Jewel
- ~25% injury
 - Romeo & Crimson Passion









Plant Breeders Rights for 'Juliet' and 'Valentine'



Juliet Cherries 2009

- +No Winter damage
- +Best Flavour
- +Tart enough for pies
- +Good Size
- +Productive
- +1st to go dormant in fall
- +Good Mech Harvest
- 1st bloomer
 - (we didn't lose any)




Sarmine Jewel



- + Darkest Cherry
- + Earliest to ripen
- + Good Flavour
- + Productive
- + Good Mech Harvest
- Slight winter damage
 - Uneven bloom and ripening this year
- Smallest fruit size

Valentine

- +sweeter than previous evals
- +/- average bloom time
- +/- only bright red
- Some damage from mech harvester (bushes too vigourous, will need more pruning)



Cupid



- + Darkest Cherry
- + last to bloom
- + Good Flavour
- + Productive
- + Good Mech Harvest
- + No winter damage
- +/- Fruit so large ½ of fruit wouldn't fit in pitting machine holes (specialized use?)
- Needs extra year to come into production?

Romeo

- + Excellent flavour
- + No mech harvester damage
- + production a year earlier than other varities
- +/- average bloom time
- +/- medium red
- 25% winter damage(overproducer?)






Crimson Passion

- + Excellent flavour
- + Best firm cherry
- 25% winter damage
- low vigour & slow to root:
 - Smaller plants>Poor establishment
 - Lower yields
- ? Might be best for gardeners

Plant Breeders Rights Completed in 2009

 25 page forms comparing many botanical differences



Worst pests in Sk



- Deer: Major
- Cherry Fruit Fly: Minor
- Bacterial Canker (?): Minor
- Bacterial Leaf Spot: extremely rare in fall





Outline of talk

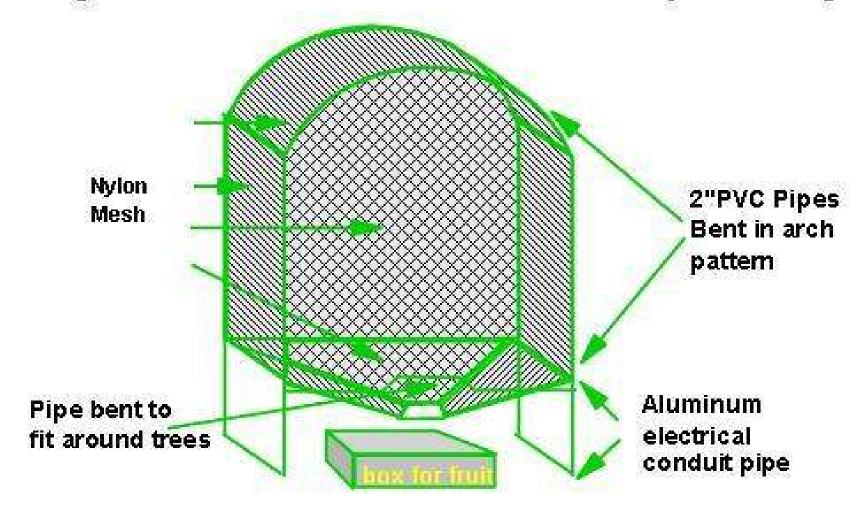
- Introduction
- Breeding Program
 - History
 - Our goals & methods
 - Our Varieties
- Training
 - Harvester types
 - Establishment & Pruning
 - Growth and Production
- Conclusion

Type of harvester you will use should impact your planting and training plans





Figure 1. Catch Frame for Dwarf Sour Cherry harvesting



Approximate dimensions: 2 m (height) \times 1.5 m (width) \times 0.75 m (depth)





Upright harvesters





Choosing an Orchard tractor

- Small enough to fit between rows for cultivation
- Will you be pulling a harvesting machine?
 - 30+ hp
 - Hydrostatic Drive
 - Harvest machines often pulled at very slow speeds
 - Not designed for high yield!



Outline of talk

- Introduction
- Breeding Program
 - History
 - Our goals & methods
 - Our Varieties
- Training
 - Harvester types
 - Establishment & Pruning
 - Growth and production
- Conclusion

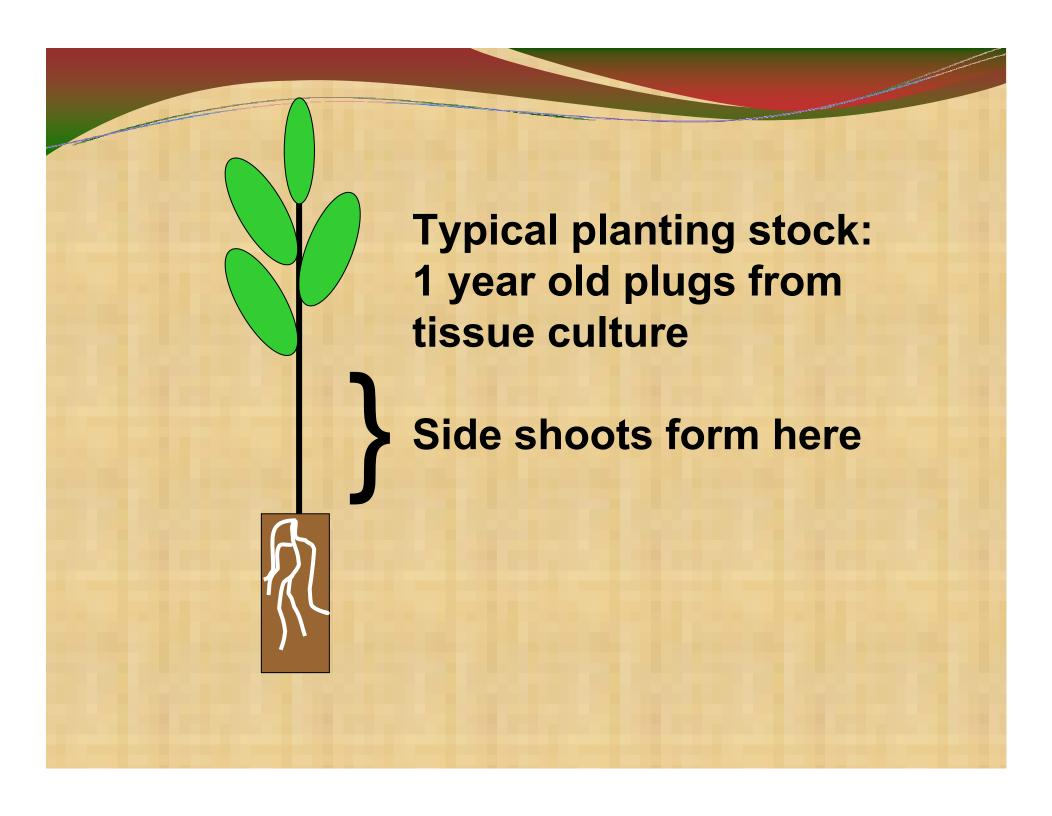


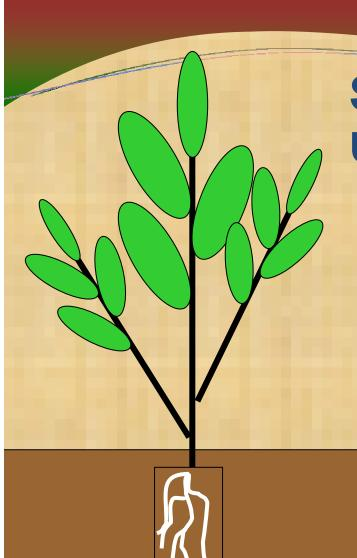
Dwarf Sour Cherries grown on own roots

Planting Density

- Within Rows: 5 to 6 ft
- Between Row: 13 to 16 ft
- ~800 bushes per acre

- Exception: Crimson Passion
- Within Rows: 3 to 4 ft





Shallower Planting for Upright Harvesters

- Reduced suckering
 - But eventually will sucker from roots
- More likely to heave during 1st winter if fall planted
- Single trunk more vulnerable





- May need thinning
- Less likely to heave during 1st winter
- Multiple trunks less vulnerable





 If plug plants too small plant in trench and fill in when taller


 1st spring after planting: prune back to a few buds to encourage multiple stems





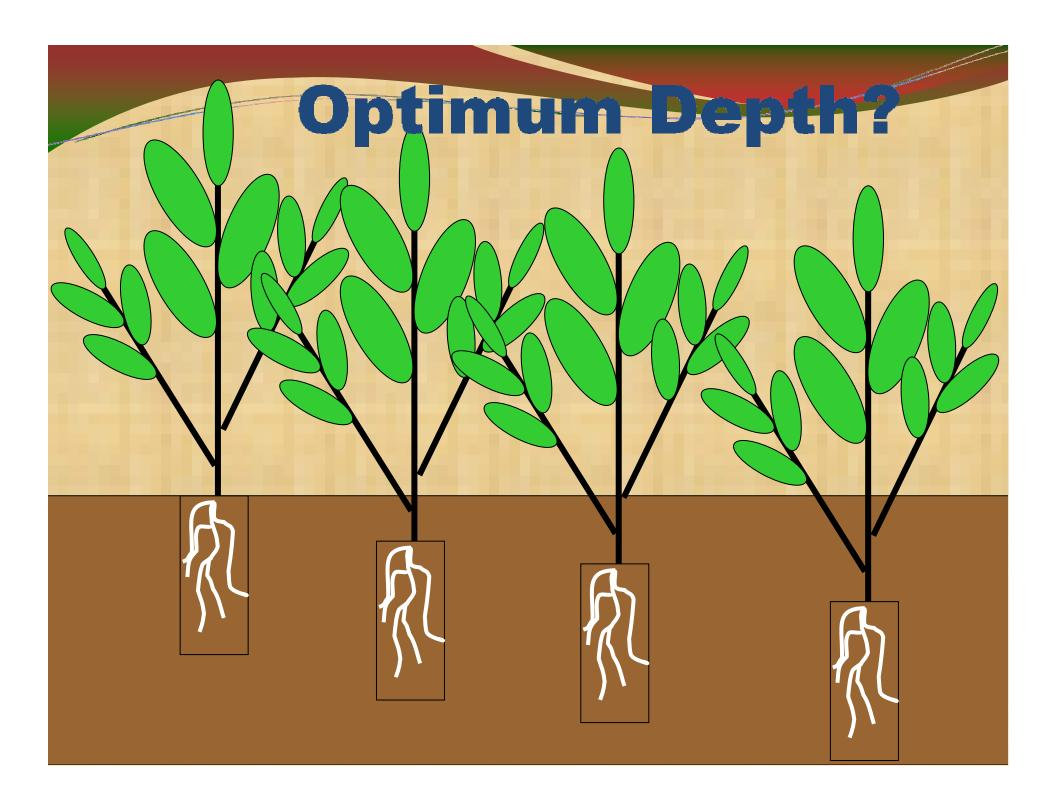


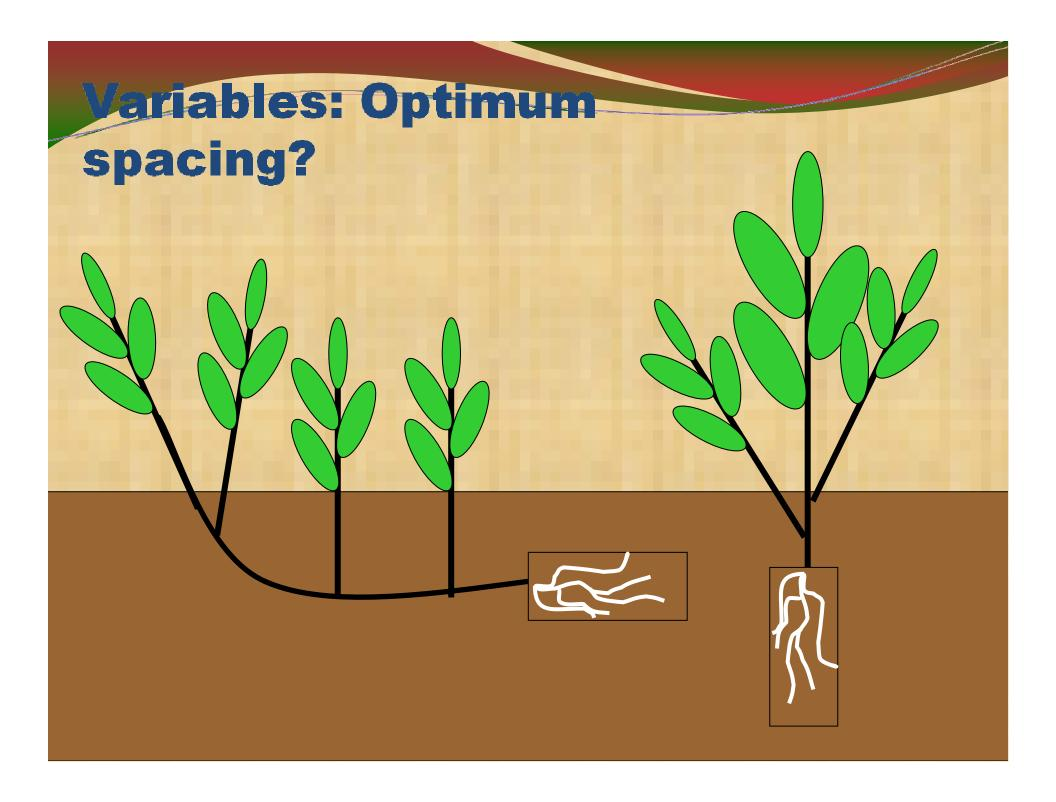
Sideways Planting




- Taller plants
- Multistem but in a line
- May establish roots faster
- Good on a drought year


















Establishment-2 bad


ideas?



- Grass roots will compete with bushes
 - Plant grass when bushes are full size
 - Could work if site is overly fertile and gets enough water
- Plastic can lead to shallow root systems
 - Sideways harvesters have pulled plants out
 - Upright harvesters are more gentle on the bushes

Establishment

- Common to have partial dieback 1st spring after establishment especially if summer or fall planted
- Greenhouse plants out of sync with season?
- Too much water and nutrients causing late growth?



Pruning

- Tree form or narrow base bushes for upright harvesters
 - similar to other tree fruits
- Bush form for sideways harvesters
 - Renewable shrub
 - similar to blueberries or saskatoons

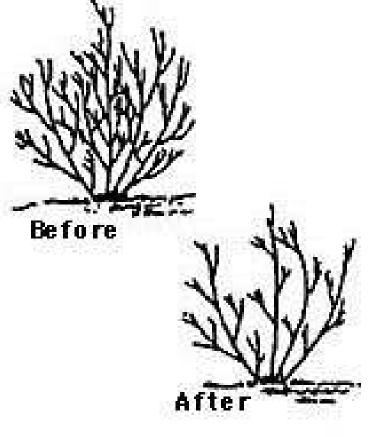
Pruning


- Most bearing occurs on 1 year old wood
- Some varieties have spurs
 - production on 2 or 3 year old wood
- Late winter / early spring
 - never late summer or fall
- Remove 25% or less
 - too much reduces yield
 - tree has reduced hardiness if grows too fast

Pruning Bush Cherries

- Minimal pruning during establishment years
- Start pruning
 - After bushes come into full production
 - Too tall or wide or too crowded
 - Machinery is damaging thicker trunks
- Thin: Remove branches at base
- Open Center
- Allow new shoots to renew bush







THINNING GRADUAL RENEWAL

Figure 8. Deciduous shrub pruning


Suckering of Dwarf Sour Cherries (on their own roots)

- North-South rows have less suckers than East-West Rows
 - More shade mid day
- Usually originate from roots 2 ft down
 - Cultivation doesn't cause more
 - Not worth effort to propagate that way
- Useful for rejuvenating orchard and filling in rows

Outline of talk

- Introduction
- Breeding Program
 - History
 - Our goals & methods
 - Our Varieties
- Training
 - Harvester types
 - Establishment & Pruning
 - Growth and Production
- Conclusion

Cherry tree growth over 4 years



August 2004



August 2005



Carmine Jewel Yields on better farms

- 3rd Year 2-4 lbs
- 4th year: 20 30 lbs
- 5th & 6th years: 25 to 50 lbs
- Fluctuating yields?
 - 20 to 40?
 - Winter damage possible after several bumper crops? But mainly on old branches
































Outline of talk

- Introduction
- Breeding Program
 - History
 - Our goals & methods
 - Our Varieties
- Training
 - Harvester types
 - Establishment & Pruning
 - Growth and Production
- Conclusion

Sur Varieties in the USA& Gardens Alive Inc.

- 2007
 - Gave grant for fruit research to U of Sask.
 - Funding for virus-free cleanup and certification
 - Selected plants at U of SK for testing in USA
- 2009
 - Received 5 virus-free certified selections for propagation (only some of Romance Series)
 - Exclusive distribution rights
- 2010
 - Providing plants to MSU and other locations for trials

Will Saskatchewan Cherries do well in Michigan?

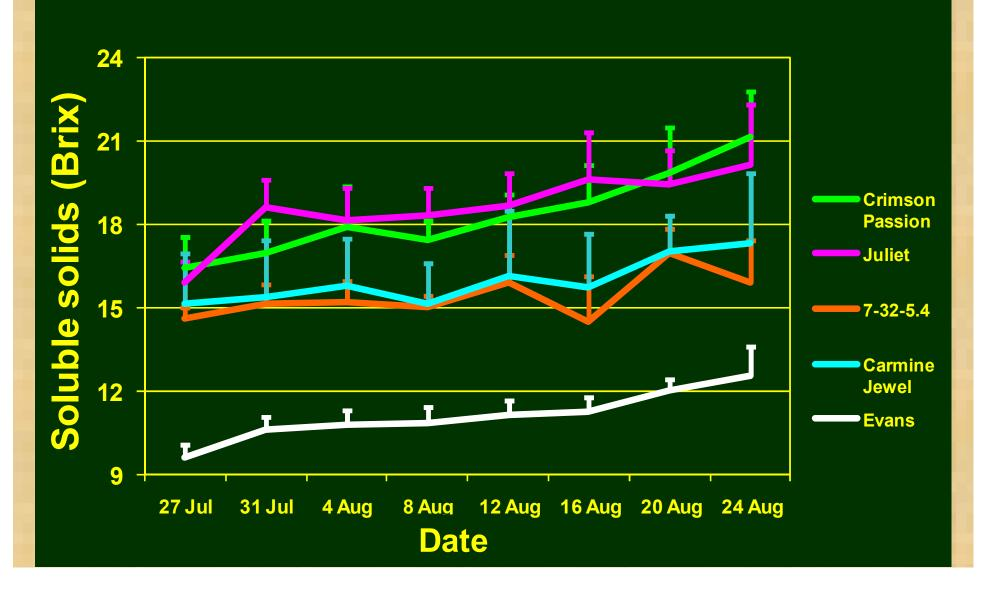
- Bred in a colder, drier climate & shorter growing season
- Taller?
- Earlier harvest?
- Higher Sugar content?
- Earlier bloom?
- More disease?

Evans Sour cherry

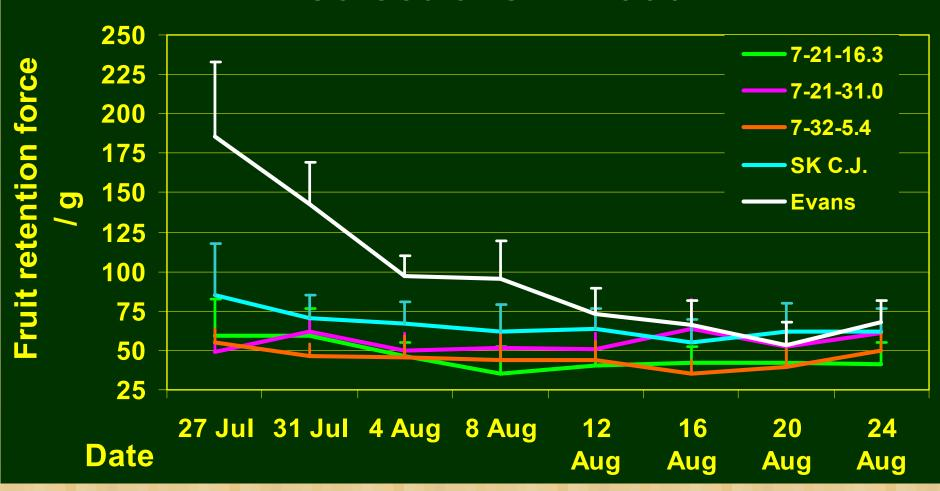
- Discovered in Canada but not from a breeding program
- A seedling of Meteor?
- Montmorency was a parent of meteor
 - Hardiness depends on grower & location
 - poor in zone 2
 - fair to poor zone 3,
 - good zone 4
 - bright red: pie cherry
 - yellow flesh oxidizes quickly
 - large tree (by our standards)
 - large long pits



Soluble solids of five cherry selections in 2000








U. of Sask. Fruit Program:

www.fruit.usask.ca



Cherry Grower Group:

www.cherryproducers.com



Gardens Alive





