


Supplies

- Guide for Families" handout
- Clear plastic standup display (optional)
- "Long and Short Vowel Sounds Shovels" handout
- "Long and Short Vowel Sounds Sand Pails Labels" handout
- Scissors
- 🖵 Tape
- □2 medium-sized sand pails
- Large 9-inch by 13-inch tray
- Pony beads, noodles or sand (enough to fill the tray about half way)
- Display table

Activity Preparation

- Purchase or locate items on supply list.
- Print one copy of the "Guide for Families" handout.
 Laminate or place in a clear plastic standup display to allow participants to see it more readily.
- Print the "Long and Short Vowel Sounds Shovels" handout on durable paper or laminate. Cut words apart.
- Print the "Long and Short Vowel Sounds Sand Pail Labels" handout on durable paper or laminate. Cut apart. Tape each of the labels to a sand pail.
- Fill up the tray half way with beads, noodles or sand.
- Set up the display table and arrange needed supplies.





Digging Up Vowel Sounds Guide for Families

Learning Objectives

What you need to know:

A **vowel** is a letter that makes a distinct sound by itself.

The vowels are **a**, **e**, **i**, **o** and **u** and sometimes **y**.

Vowels make two different sounds, short and long. When a vowel says its name, it makes a long vowel sound. Vowels also make a short sound but sometimes they are silent. The sound the vowel makes depends on where the vowel falls in a word.

What you will do and learn:

In this activity, you will review short and long vowel sounds by placing each word into the correct bucket.

Instructions


- **1.** From the tray, "dig" up a word.
- **2.** Read the word on the card aloud.
- **3.** Decide if it has a long or short vowel sound. Place that word into the corresponding sand pail.
- **4.** Keep trying until you have placed all of the words into the correct sand pail.




Long and Short Vowel Sounds Sand Pails Labels Handout




Long and Short Vowel Sounds Shovels Handout



Long and Short Vowel Sounds Shovels Handout, continued




Long and Short Vowel Sounds Shovels Handout, continued




Heads In, Hearts In | Michigan 4-H Youth Development | Michigan State University Extension Copyright 2017 Michigan State University Board of Trustees. Michigan State University is an affirmative action/equal opportunity employer.

Long and Short Vowel Sounds Shovels Handout, continued



Long and Short Vowel Sounds Shovels Handout, continued



Heads In, Hearts In | Michigan 4-H Youth Development | Michigan State University Extension Copyright 2017 Michigan State University Board of Trustees. Michigan State University is an affirmative action/equal opportunity employer.