HEADS IN, HEARTS IN HEADS IN, HEARTS IN Parts of a Story Cube Instructions for Set-Up

Supplies

- Guide for Families" handout
- Clear plastic standup display (optional)
- □ "Parts of a Story Cube" handout

Scissors

"Instructions for Assembling a Cube" handout


🖵 Tape

- □ 3 or 4 clear plastic sleeves (optional)
- Crayons or markers
- Display table

Activity Preparation

- > Purchase or locate items on supply list.
- Print one copy of the "Guide for Families" handout.
 Laminate or place in a clear plastic standup display to allow participants to see it more readily.
- Print copies of the "Parts of a Story Cube" handout (one per participant).
- Print three or four copies of the "Instructions for Assembling a Cube" handout. Laminate or place each in a clear plastic sleeve.
- Place appropriate supplies on the display table.





Parts of a Story Cube

Guide for Families

Learning Objectives

What you need to know:

There are many parts to a story including **plot, main characters, setting, conflict, resolution** and **climax**.

What you will do and learn:

You will demonstrate an understanding of six different parts of a story. You will use the cube to help you.

Instructions

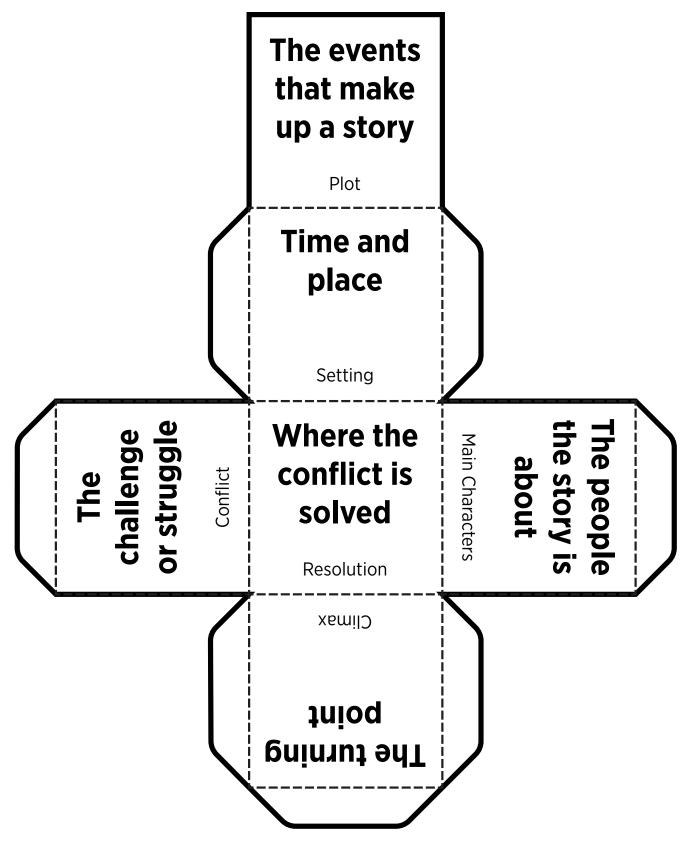
- **1.** Take a "Parts of a Story Cube" handout.
- 2. Cut along the bold black lines on the outside of the cube.
- 3. Color the cube before you assemble it.
- **4.** Review the "Instructions for Assembling a Cube" handout.
- 5. Fold on the dotted lines.
- 6. Use tape to hold the cube together.
- Toss your cube gently and let it land on the table. Look at the side that's facing up.
- 8. Read the description and guess which part of the story it is.
- **9.** If you're not sure, you can read the answer at the bottom of the square in small print.
- 10. To expand this game, pick a familiar story such as "Goldilocks and the Three Bears," and try to describe each part of the story as you toss your cube.
- Take the cube home to help you to remember the definition of each story part. You may also use it to remember details about a story you have read.

$\frac{\text{MICHIGAN STATE}}{U N I V E R S I T Y} | \text{Extension}$

Heads In, Hearts In | Michigan 4-H Youth Development | Michigan State University Extension Copyright 2017 Michigan State University Board of Trustees. Michigan State University is an affirmative action/equal opportunity employer.

Parts of a Story Cube

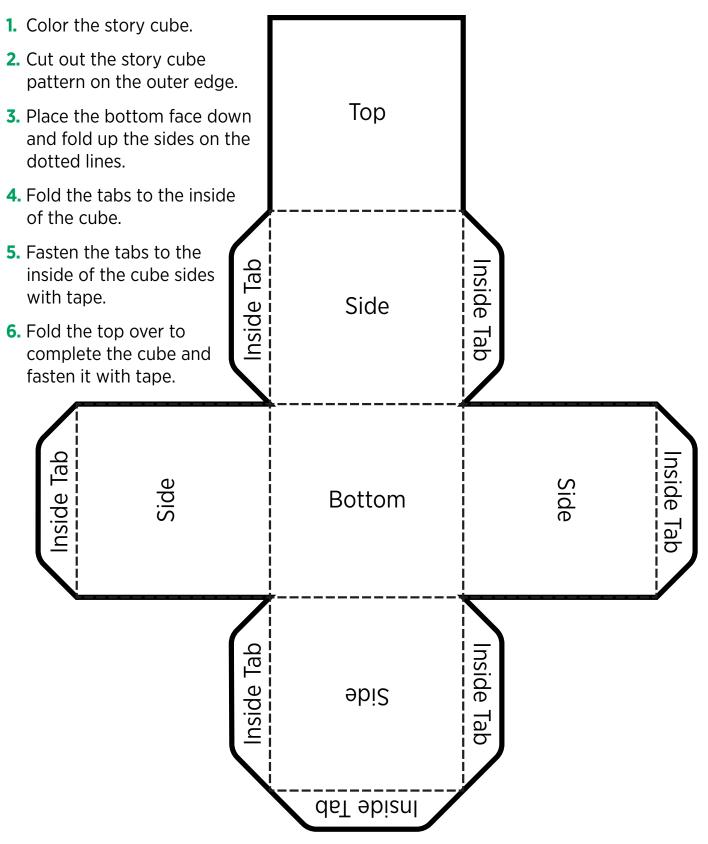
Parts of a Story Cube Handout



Heads In, Hearts In | Michigan 4-H Youth Development | Michigan State University Extension Copyright 2017 Michigan State University Board of Trustees. Michigan State University is an affirmative action/equal opportunity employer.

Parts of a Story Cube

Instructions for Assembling a Cube Handout



Heads In, Hearts In | Michigan 4-H Youth Development | Michigan State University Extension Copyright 2017 Michigan State University Board of Trustees. Michigan State University is an affirmative action/equal opportunity employer.