


#### **Supplies**

- Guide for Families" handout
- Clear plastic standup display (optional)
- "Letter Cards" handout
- □ Four 9-inch pie plates
- Play sand (approximately 2 pounds)
- Display table

#### **Activity Preparation**

- > Purchase or locate items on supply list.
- Print one copy of the "Guide for Families" handout.
  Laminate or place in a clear plastic standup display to allow participants to see it more readily.
- Print a copy of the "Letter Cards" handout on durable paper. Cut letter cards apart and laminate.
- Cover the bottom of each pie plate with play sand.
- > Set up the display table and arrange needed supplies.





# Alphabet Sand Writing Guide for Families

#### **Learning Objectives**

#### What you need to know:

Literacy skills are an important part of school readiness. Young children don't need to know how to read just yet, but they can practice pre-literacy skills such as writing, recognizing letters and knowing letter sounds (the letter "b" makes a "buh" sound like you hear in "bear"). Early literacy skills can help children be ready to learn how to read when they get to school. Children need lots of hands-on practice to build strong muscles in their hands and to learn letter shapes so they are ready to learn to write once they get to school.

#### What you will do and learn:


Children will practice recognizing and writing letters in sand.

### Instructions

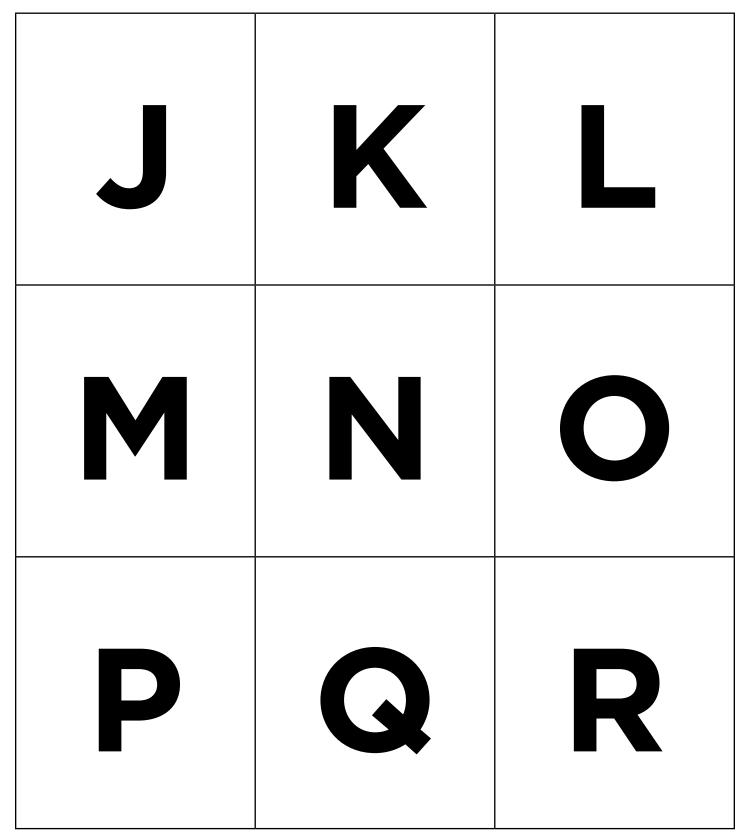
- 1. Select a "Letter Card."
- Encourage the child to copy the shape of the letter with a finger in the sand. He or she may need your help to write the letter.
- Once you've practiced the letter a few times, choose a different "Letter Card" and practice writing that letter.
- **4.** See if the child can write all the letters in his or her name.




#### **Letter Cards Handout**




**Letter Cards Handout, continued** 




**Letter Cards Handout, continued** 



**Letter Cards Handout, continued** 



**Letter Cards Handout, continued** 



**Letter Cards Handout, continued** 

