Forest Carbon and Climate Program Learning Exchange Series

Regional Scale Forest Product Markets and Effects on Forest Carbon Sequestration

Francisco X. Aguilar

Professor, Swedish University of Agricultural Sciences

Leader, UNECE/FAO Team of Specialists on Wood Energy

Acknowledgments

- US Department of Agriculture National Institute of Food and Agriculture
- US Department of Agriculture McIntire-Stennis
- Computing infrastructure provided by Research Computing Support Services at the University of Missouri, partly funded by the National Science Foundation




Wood energy & carbon

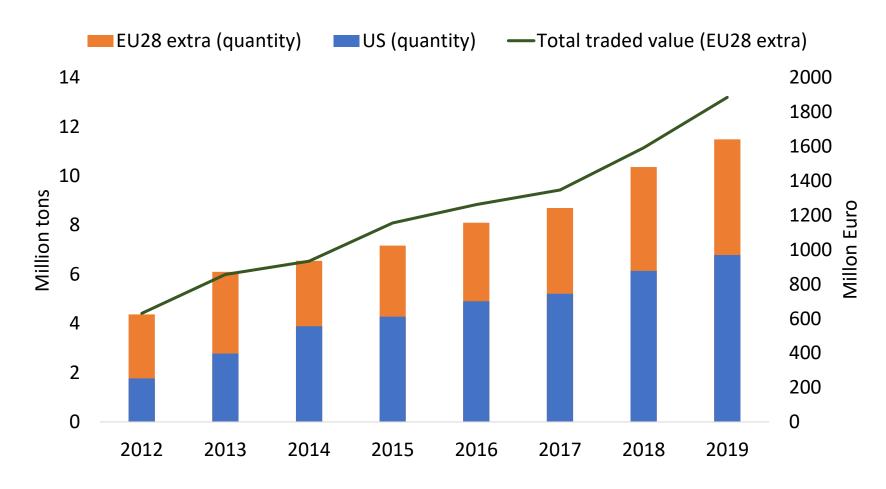
Wood-energy can be a renewable energy source and can reduce net carbon emissions. Some factors:

- Wood energy supply chain (procurement, processing, conversion)
- Alternative energy sources
- Spatial and temporal scope

•

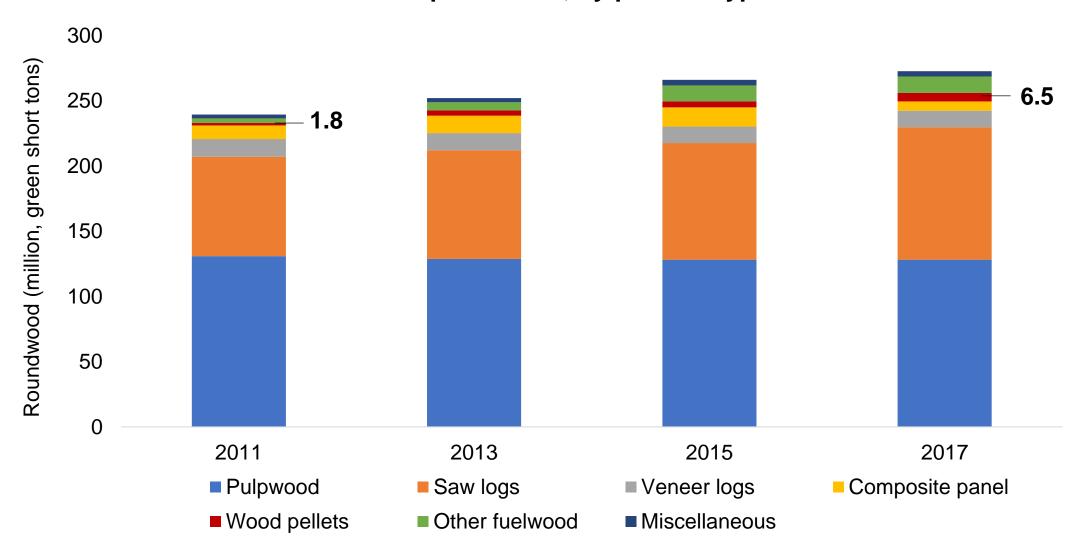


Wood pellets imported by EU28 countries



Wood pellets=Commodity 440131. Imports from all non-EU28 partners, identifying US sources from 2012 to 2019. Source: Eurostat, 2020.

US South production, by product type



Other fuelwood: CHP (primarily pulp & paper mills), power/utility mills, charcoal, and industrial firewood. Courtesy: Consuelo Brandeis (USDA Forest Service), adapted

Study contributions


- Systematic assessment [vs. case studies]
- Ex post spatially-explicit effects on timberlands [vs. projections]
- Framework to assess changes in fundamental attributes of ecological, environmental, and commercial importance within procurement landscapes

COMMENT



Europe's renewable energy directive poised to harm global forests

Timothy D. Searchinger 1, Tim Beringer², Bjart Holtsmark³, Daniel M. Kammen 4, Eric F. Lambin^{5,6}, Wolfgang Lucht^{7,8}, Peter Raven⁹ & Jean-Pascal van Ypersele⁶





Timberland attributes



Procurement landscapes

• Large-scale: 20.1 km²

• Smaller-scale: 7.2 km²

Number of trees

- Live
- Growing-stock
- Standing-dead

Carbon pools

- Live trees (A&B ground)
- Standing-dead (A&B ground)
- Soil (organic)

Forest Inventory and Analysis We are the Nation's Forest Census We (come)

The Forest Inventory and Analysis (FIA) Program of the U.S. Forest Service provides the information needed to assess America's forests.

The long history of scientifically credible FIA data provides critical status and trend information to resource managers, policy makers, investors, and the public through a system of annual resource inventory that covers both public and private forest lands across the United States.

<u>FIA</u> reports on status and trends in forest area and location; in the species, size, and health of trees; in total tree growth, mortality, and removals by harvest; in wood production and utilization rates by various products; and in forest land ownership.

For more information on the <u>FIA</u> program, please see our About Us page.

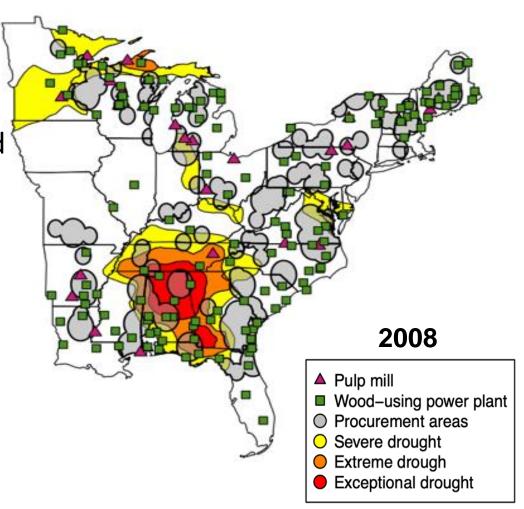


https://www.fia.fs.fed.us/

Cut-off point for mills of large-scale capacity: 100K metric tons of annual capacity Estimated average sampling errors for selected attributes were all less than 5%

Modeling timberland attributes: 2005-2017

- Wood pellet mill descriptors
- Coastal southeast, rest of eastern US
- post recession, domestic bioenergy policy period
- Population
- Access to export markets
- Severe weather (extreme drought)
- Competition for wood fibers



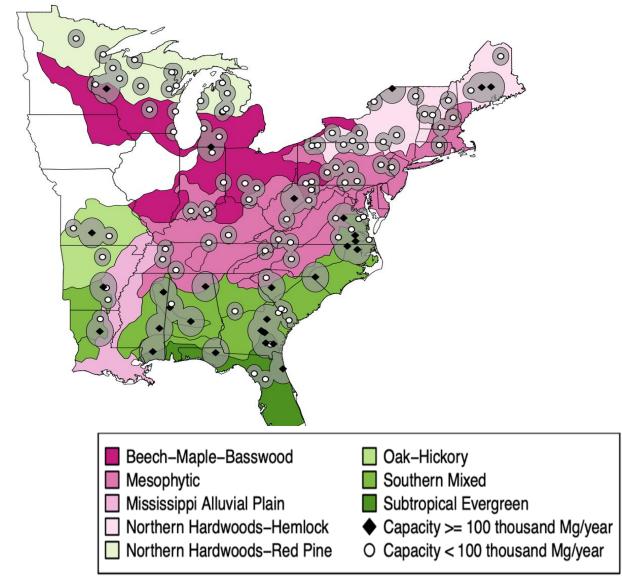
Modeling timberland attributes: 2005-2017

Eastern US:

- 123 procurement landscapes
- Values estimated from over 38 thousand inventory plots

Net wood pellet industry effects:

- US coastal southeast
- Large-scale pellet mils



Selected Results

scientific reports

https://www.nature.com/articles/s41598-020-75403-z

Annual operation – statistical significance

Wood pellet plants in US coastal southeast *:

Attribute	Procurement area	Area-adjusted
Live trees	-8.21 million trees	-11.22 trees/ha/year
Growing stock trees	-1.55 million trees	-2.12 tress/ha/year
C stocks: Soils	-234.95 thousand tons	-0.32 tons/ha/year

Large-scale wood pellet mills (100K tons of annual capacity) *:

Attribute	Procurement area	Area-adjusted
C stocks: Live trees	+407.85 thousand tons	+0.20 tons/ha/year
Standing dead trees	- 474.9 thousand trees	-0.23 trees/ha/year



FX Aguilar

^{*} As compared with procurement areas of wood pellet mills in the rest of the eastern US, under 100K tons/year capacity

Increase in fiber competition over landscape



FX Aguilar

A 1% increase in overlap of wood pellet mill procurement areas

- More growing stock trees: 7,817.90 thousand trees
- More C in live trees: 1,518.17 thousand tons
- More C in standing-dead trees: 47.94 thousand tons
- Greater C in soils: 965.97 thousand tons.

Insights

More C in live trees

Incentive to grow and regrow wood fibers.

• Fewer dead trees:

Cope with wildfires, may affect habitat & nutrient cycles.

• Less C in soils:

Reflection of intensification?



Florian Steierer, UNECE

Current & expected trends

Wood fiber demand & composition

- Prior to 2009, 69% of pellet fibers were sawmill residues (by weight). By 2017 sawmill residues accounted for about 18%.
 - Residues have little/no C additionality
- Wood directly coming from timberlands of increasing importance: 49% residual biomass & 20% roundwood/pulpwood in 2017.
 - Potential to increase C in live biomass



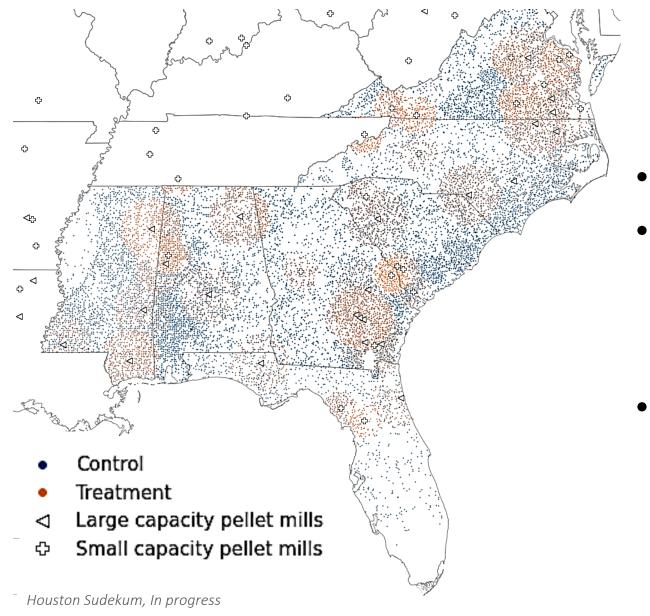
Florian Steierer, UNECE

Continued monitoring

- Control for other localized conditions of concurrent effects:
 - Population changes
 - Expansion in wood fiber demand from other competing sectors
 - > Extreme weather
- Compounded effects of EU and US renewable energy policies deserve continued examination.



Florian Steierer, UNECE



Work in progress

- 2005-17: Small window in forestry
- Extend analysis to plot-level inventory information
 - Further examine soil pools
 - Changes in tree biodiversity
- Expand & update model with most current information

Contributors







- Francisco X. Aguilar, Swedish University of Agricultural Sciences
- Ashkan Mirzaee, University of Missouri
- Houston Sudekum, University of Missouri
- Benjamin Knapp, University of Missouri
- Ronald G. McGarvey, University of Missouri
- Stephen R. Shifley, University of Missouri
- Dallas Burtraw, Resources for the Future

Questions

Francisco X. Aguilar

Francisco.Aguilar@slu.se

Professor, Department of Forest Economics Swedish University of Agricultural Sciences

