

### AAMP Briefing Packet 1.3.b. Measuring Price Movements

(i) Nominal prices
(ii) Inflation and real prices

(iii) Price trends
(iv) Price seasonality





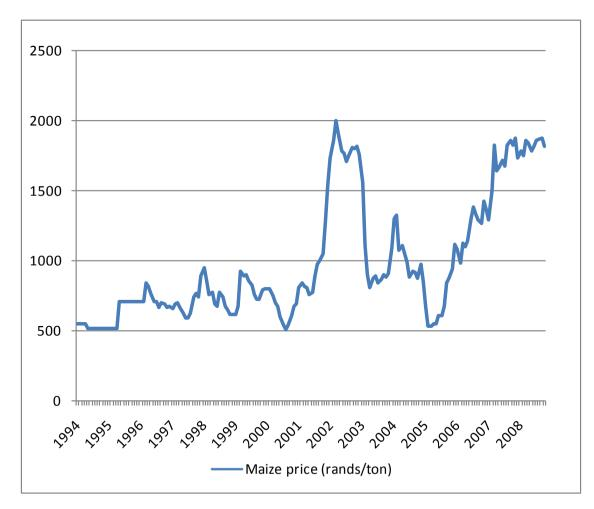
### Have maize prices gone up in 2008?

In Kenya? In Malawi? In South Africa? In Zambia? In Mozambique?

# (i) Nominal prices

- Pt = Nominal price in month t: depends on
  - Inflation (I)
  - Trends (T)
  - Seasonality (S)
  - Random Shocks (E)

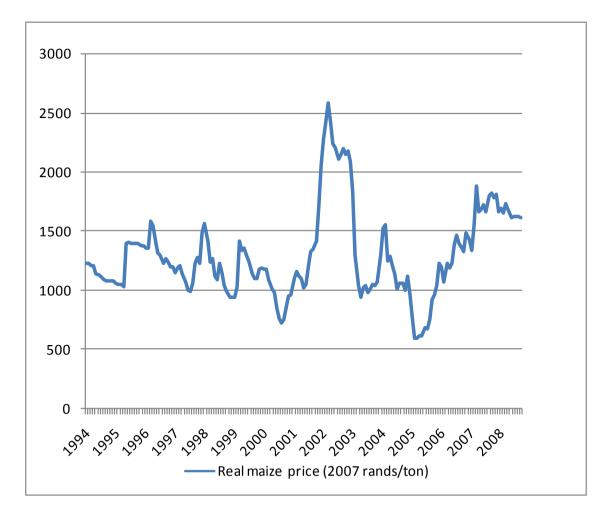
#### Nominal maize prices, South Africa (rands/ton)



# (ii) Inflation and real prices

- Inflation measures (CPI, GDP deflator)
- Real price = Pt/deflator

# Real maize prices, South Africa 2007 rands/ton



## (iii) Price trends

- Pt = a + b TIME
- Ln Pt = a + b TIME
- Ln PT = a + b TIME + c TIME<sup>2</sup>

## Maize price trends in South Africa

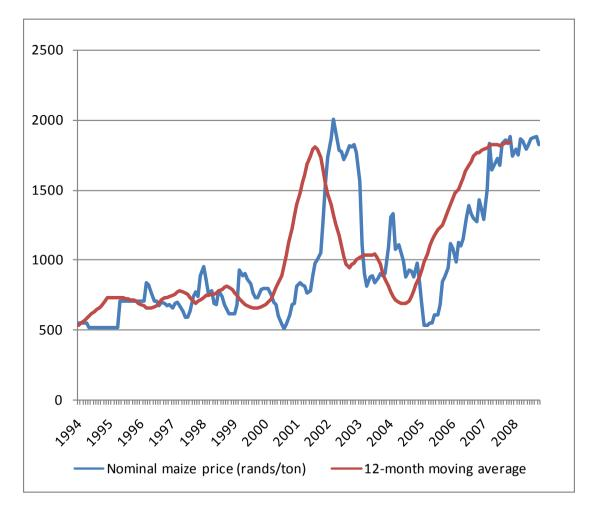
- Nominal maize price
- Real maize price
- Inflation

0.25% per year0.04% per year0.21% per year

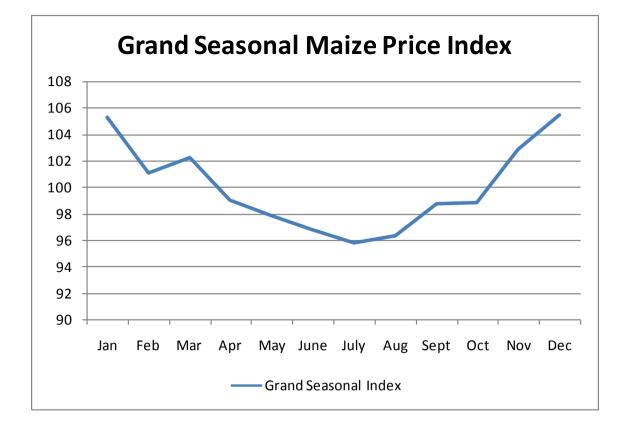
# (iv) Price seasonality

- Moving average price
- Seasonal index = Pt/MA
- Grand seasonal index = average SI, by month

#### Twelve Month Moving Average South African nominal maize price



### South Africa, Grand Seasonal Index



## Exercise: Divide into four Groups

- Kenya
- Malawi
- Mozambique
- Zambia

## Exercise: Compute and Graph

- Nominal maize price
- Real maize price (I)
- Trend in real maize price (T)
- Price seasonality (S, GSI)

# Discussion question: Have maize prices risen above normal levels in 2008?