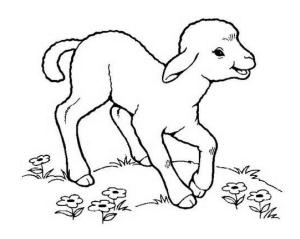
Otsego County 4-H Sheep Cloverbud Project Book



Name:	
4-H Club:	
4-H Leader:	
Age as of Jan. 1st: My favorite thing about my sheep project is:	





MSU is an affirmative-action, equal-opportunity employer. Michigan State University Extension programs and materials are open to all without regard to race, color, national origin, gender, gender identity, religion, age, height, weight, disability, political beliefs, sexual orientation, marital status, family status or veteran status.

Objectives of the 4-H Cloverbud Sheep Project

- 1. To gain experience caring for sheep
- 2. To explore sheep breeds and feeds
- 3. To participate in group activities within your 4-H club




NOTE:

- Cloverbud projects are for the child to explore and discover project areas.
- Cloverbud projects are not to be judged or placed in any 4-H
 activity.
- The responsibility of animal ownership should not lie solely with the child, but with the parents also.
- Safety of the child should be the primary concern of the Cloverbud project.



My Lamb's	Name is	· · · · · · · · · · · · · · · · · · ·
My Lamb's	breed is	· .
What color i	s your Lamb?	
My Lamb's	favorite thing to do is	
•	is called a Ram. is called a Ewe.	
My Lamb is	a: Ram Ewe I'm not sure	
How Many 7 Lamb?	Гimes a Day do You F	eed Your

Color this Lamb the same as your Lamb.



What Does Not Belong?

In each sentence one word does not belong, can you figure it out?

- 1. Lambs have . . . wool, hooves, flippers, and teeth.
- 2. Lambs eat . . . alfalfa, plastic, grass, and grain.
- 3. The people who help me take care of my Lamb are . . . my mom, my dad, an auto mechanic, and the veterinarian.

Finish the sentence

√	 aj B mood	ls clean,	II COII
2		to dr	rink.

- 2. I feed my Lamb
- 3. When I grow up I want to be a

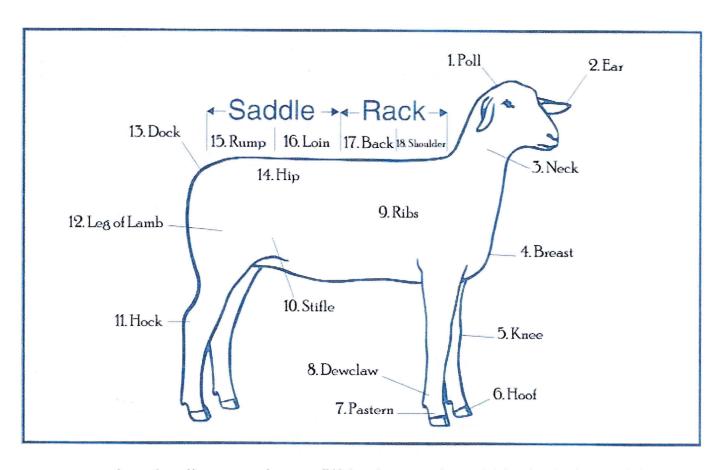


Sheep By-Products

The items below all contain sheep by-products: Circle the ones you and your family use.



Parts of a Lamb.




Using the diagram above, fill in the numbered blanks below with the matching number from the diagram.

1	10
2	
3	12
4	13
5	
6	
7	
8	17
9.	18.

7

Help the Lamb reach the shepard.



Sheep Breeds

Identify the breeds of sheep by drawing a line to match the pictures below with the correct breed name.



Suffolk



Hampshire



Dorset



Cheviot



Columbia



Merino



Finnsheep



Rev. 1/2020 DLD

Write a story about you and your Sheep.

-		
	 	
		 <u> </u>
	75 % 41	_
		_
	,	_
7		

Pictures of Me and My Lamb



4-H Project Record Book End-of-Year Signatures



At the end of the 4-H year, when your project record book is complete, you will need to sign this page. Your leader and a parent will also look through this record book and sign in the spaces be-low.



4-H Member Signature	Date Signed

Parent/Leader Signatures:

By signing below, I am stating that I have reviewed this 4-H member's project record book, and to the best of my knowledge, the member completed this record book on their own and the in-formation provided in it is correct.

Title	Signature	Date Signed
Parent		
4-H Leader		

Rev. 1/2020 DLD

Otsego County 4-H Project Record Book Score Sheet:

CLOVERBUD (ages 5-7) Name:
4-H Age (as of Jan 1 current 4-H year)
The following pages/information should be included in your project book.
Work Completed 1. About my Lamb (Page 3)
2. Educational Pages (pages 4-9 and any others added) *Include pages/worksheets showing what you learned in your animal project this year. Add your own pages as you learn new things.*
3. Sheep Story (Page 10)
4. Picture (Page 11)
5. Signatures (page 12)6. Overall Project Record Book: Completed Cover and Signature pages. Book is complete and neat
7. Interview: Able to talk about their animal project with the judge.
*Evident that the 4-H member did the project work
themselves, appropriate to their age.*

Award:

Additional Judge's Comments:

All Cloverbud Animal Science Project members receive an "A" Ribbon for a completed project book