

OBJECTIVES:

- **1.** Assess personal spending patterns.
- 2. Describe the differences between wants and needs.
- 3. Develop a plan for paying one's bills.
- **4.** Identify parenting time activities that cost little or no money.

HANDOUTS:

- 1. The Ways I Spend Money
- Expense Handout Cards
- Expense Handout 41
 Expense Handout #1
- 4. Expense Handout #2
- 5. Needs vs. Wants Handout Cards
- 6. Needs vs. Wants
- 7. What Does Your WANT Cost?
- 8. "On The Path" Communication Handout
- 9. Sample Letter to Creditors
- 10. Take Home Message For This Session

ITEMS NEEDED FOR THIS EDUCATIONAL SESSION:

- Handout materials for participant workbooks
- Make up expenses cards and needs and wants cards before the session
- Scrapbooking materials
- Calculators for participants
- Flipchart and markers
- Pens and pencils

Together We Can: Creating a Healthy Future for our Family

GETTING STARTED

Ask each participant to look at the spending record they kept since the last session. Have them share their observations.

During the last session, we introduced **On the Path** to you. The initials O, T and P represent the skills needed for you to meet your financial responsibilities to your children.

- *O* = organize your important papers
- T = track your spending
- *P* = *pay* your bills

How did things go when you organized your papers? What problems did you encounter? What questions do you have?

We also asked you to keep track of your spending. How did you do? Even if you only recorded spending for a day or two you have important information of where your money is going. What did you learn? What surprised you?

We're going to start today's session with more on tracking your income and expenses.

ACTIVITY: Track Your Income And Expenses

You've already taken your first steps in learning to track your income. If we were to take a snapshot of what you have and what you owe; which dollar amount would be bigger?

[Ask them to choose from the three photos where they think they are today. You can enlarge the three pictures and tape them in a line on the wall. Ask participants to stand where they are today. Then ask them to move and stand where they want to be.] An important step in shifting from having more bills than money is to set up a system of tracking expenses. Once you know where you are spending your money, you can identify changes that can be made.

In front of you is a set of cards. Each card contains an expense that most families have. Place the cards in order with those that you spend the most money on first or on top of the pile. Then write down on **Expense Handout #1** in your workbook your ranking.

Now we are going to work with **Expense Handout #2** that lists weekly expenses; separate each expense into the categories listed on **Expense Handout #2.** List your expenses next to each category on the handout.

[If you are attending the class with your partner, what was it like to do this activity together? Did you find yourself working together well or did you begin to get angry or impatient with each other? Did you try using the communication strategies you've been learning?]

ACTIVITY: Needs And Wants

[Reproduce the **Needs vs. Wants** pages on heavyweight paper, and cut them into individual cards. If you are using this with an individual participant—have the individual sort through the cards and decide for him or herself which cards are needs and which cards are wants in their life. If you are using this activity with a group of participants—pass the cards out throughout the group and ask the students to raise their hands if they think the item on their card is a need.

An example: Cell phone service might be a good example. If you are job hunting, you need a phone to respond to ads and so that prospective employers can reach you. However, someone else living near a pay phone might feel phone service is a luxury, or a want.]

Fogether We Can: Creating a Healthy Future for our Family

Tracking Expenses And Paying Bills

Not having enough money can be very stressful to you and your family. One way to stretch the money you have or your income is to look at how you currently spend your money. For your homework, we had you do this.

A good way to evaluate how you spend your money is to look at each expense as a want or need. A need is something you must have. It is essential for living. Some examples are a place to live, warmth, good health, clean water and food. A want, on the other hand, is something that is not necessary to survive. But you really desire it. For example, you might want a new car or a winter vacation or a fur coat.

To help us identify wants and needs, I am giving each of you a card (or several cards). I am going to ask of each of you to tell me whether you think the item written on the card is a want or need. Be ready to tell why you think it is a want or need.

[Have the participant(s) answer the following questions.]

- Why do you think your card is a need?
- Could it ever be a want?
- Is it possible your card is a need for some but a want for others?

Complete the handout: **Needs vs. Wants.** These needs and wants can be the same as the ones listed on the cards, or specific needs and wants that you have in your own life. Be sure to complete the second page of the handout in which you figure out the money your wants cost you each year. Use the calculator we have provided you.

(Example adapted from Oregon State University Extension curriculum—Money Matters)

- Do you feel like you can distinguish a need and a want after today?
- Will you spend your money differently because of knowing the difference? Because of what it costs to fulfill your wants?

• What power does this knowledge give you?

ACTIVITY: Paying Your Bills

Next we are going to talk about a very real problem many of us have faced at some time in our life. Have you ever not been able to pay your bills on time? It might be because you were sick or unemployed or another reason. You may have found that the people you owed money to called you to pressure you to make a payment. Or they may have had a collection agency contact you to pay the bill.

How did you feel when this happened to you? How did he/she respond to your situation?

Any of us can face a situation where we cannot pay our bills. It is important that we show those we owe money to that we want to be responsible and meet our obligations. To help us do that we are going to learn how to talk to our creditors or to those to whom we owe money.

If you find yourself being contacted by bill collectors, a first step is to identify all of your past due bills. You want to make a list of these bills and write this information for each bill.

- Account number
- Name and address of the company
- Phone Number
- Amount of past due bill
- Person I need to talk to
- The problem I am or we are having

When you contact the business, you want to be sure to note the date and time of your contact. When you call them, be sure to be assertive but not defensive or angry. You are going to be asking them to work with you on getting the bill paid. Be businesslike. Let them know that if you were able, you would pay the bill immediately.

Together We Can: Creating a Healthy Future for our Family

Tracking Expenses And Paying Bills

Whether you call them or contact them in person, you want to use these questions to guide your conversation:

- What do I want?
- What I need to know?
- What questions do I need to ask?
- Action to be taken:
 - By Me?
 - By Them?
- Do we need to meet or talk again?

An important thing you want to consider is talking to those you owe money to early. Contact the companies that have past due bills and write down all information you discuss and decide on. Be sure to get the name of the person that you talked to at the company. This communication handout is also good to use when talking to anyone of importance when you want to record the conversations. This could include a medical provider; your child's other parent, child's teacher, etc.

A **sample letter to a creditor** is also provided; you can adapt this letter to your own personal needs.

ACTIVITY: Scrapbook And Homework

Participants will create a page for their workbook that will display activities they can do with their children for free or very little money. This activity is to have participants explore more low-cost ways to spend their parenting time with their children. It will also give them an opportunity to look at ways to save money.

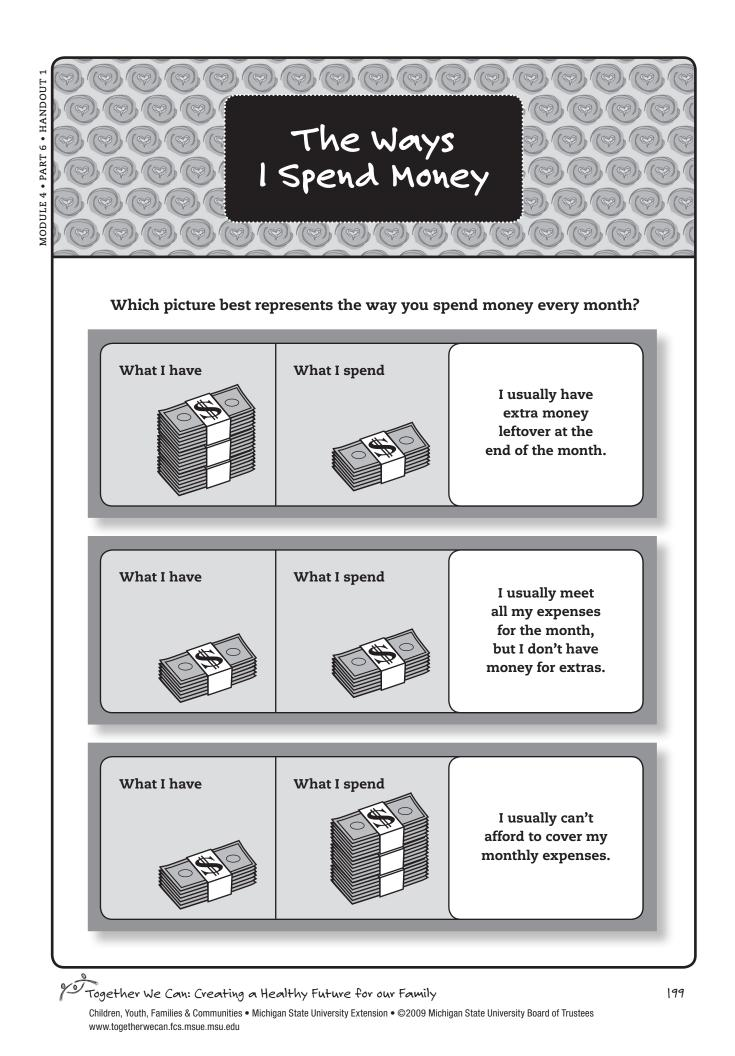
Examples: go to the park, go to a museum, or find a free kids matinee.

Give participant the take-home message for this session and have them write down their action steps on the take-home message. Remind them to place the takehome message in the magnetic frame.

CLOSING:

You worked hard today examining your spending and identifying the difference between your wants

Together We Can: Creating a Healthy Future for our Family



Expense Handout Cards

INSTRUCTORS: Print cards on heavyweight paper and cut out along dotted lines.

HOUSING EXPENSES

- Rent or Mortgage
- Property Taxes
- Property Insurance
- Utilities (Gas, Electricity, Water/ Sewer, Garbage, Cable, Telephone/s, Pest Control)
- Home Furnishings/Equipment
- Household Maintenance and Repair

RECREATION AND ENTERTAINMENT

- Books, Newspapers, Magazines
- Movies
- Sports
- Hobbies, Supplies
- Vacation, Travel
- Pet Expenses

HEALTH CARE AND INSURANCE

- Medical and Dental Visits
- Medicine and Drugs
- Eyeglasses, Braces
- Special Medical Needs
- Health Insurance
- Disability Insurance
- Life Insurance

CONTRIBUTIONS AND CHURCH

TRANSPORTATION

- Car or Truck Payment/s
- Car or Truck Insurance
- Gas and Oil
- Maintenance and Repairs
- License Plate/s
- Public Transportation

FOOD

- Food at Home
- Food Away From Home
- Snacks
- Beverages

201

Expense Handout Cards

INSTRUCTORS: Print cards on heavyweight paper and cut out along dotted lines.

EDUCATION

- School Supplies
- Tuition and Fees

SAVINGS

CLOTHING AND PERSONAL CARE

- Clothing
- Dry Cleaning and Laundry
- Cosmetics
- Shoes and Shoe Repair
- Hair Care
- Personal Care

CHILD CARE

• Child Care and/or Child Support Payments

CREDIT PAYMENTS

- Credit Cards
- Installment Loans
- Personal Loans
- Rent-to-Own Payments

OTHER

- Family and Friends
- Gifts
- Tobacco
- Alcohol
- Lottery

- - -



	Family Member's Name				
Have each family member rank each of the categories listed below ranging from most money spent to the least amount of money spent.	Bank	ting By Fa	mily	Memb	ar
Housing					
Transportation					
Food					
Clothing and Personal Care					
Health Care and Insurance					
Education					
Recreation and Entertainment					
Contributions and Church					
Credit Payments					
Savings					
Child Care					
Other:					
Family and Friends					
Gifts					
Tobacco					
Alcohol					
Lottery					

Together We Can: Creating a Healthy Future for our Family

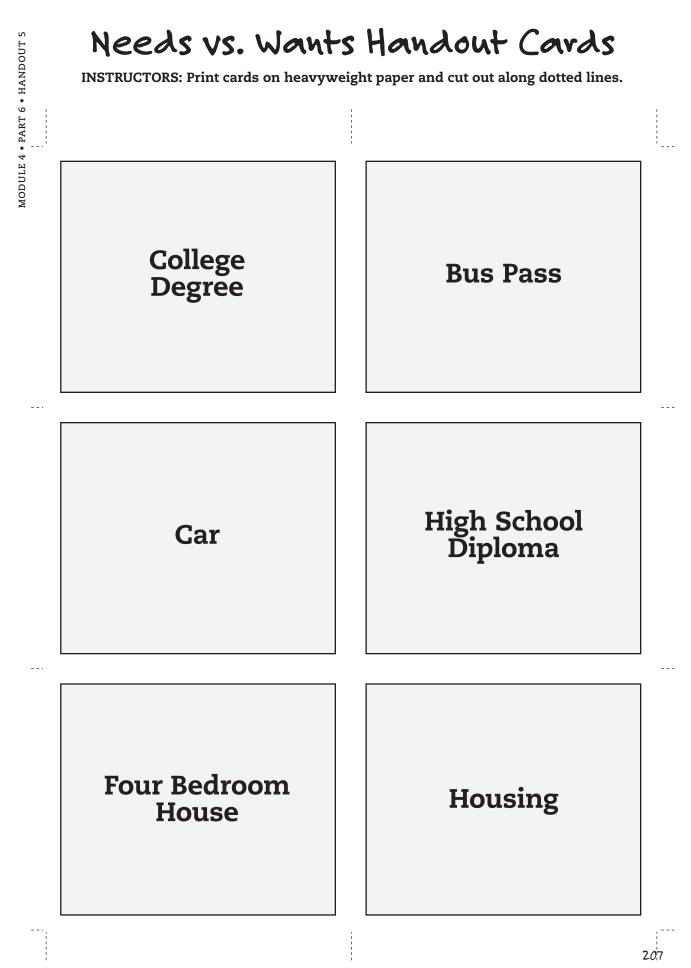


Ø

Expense Handout #2

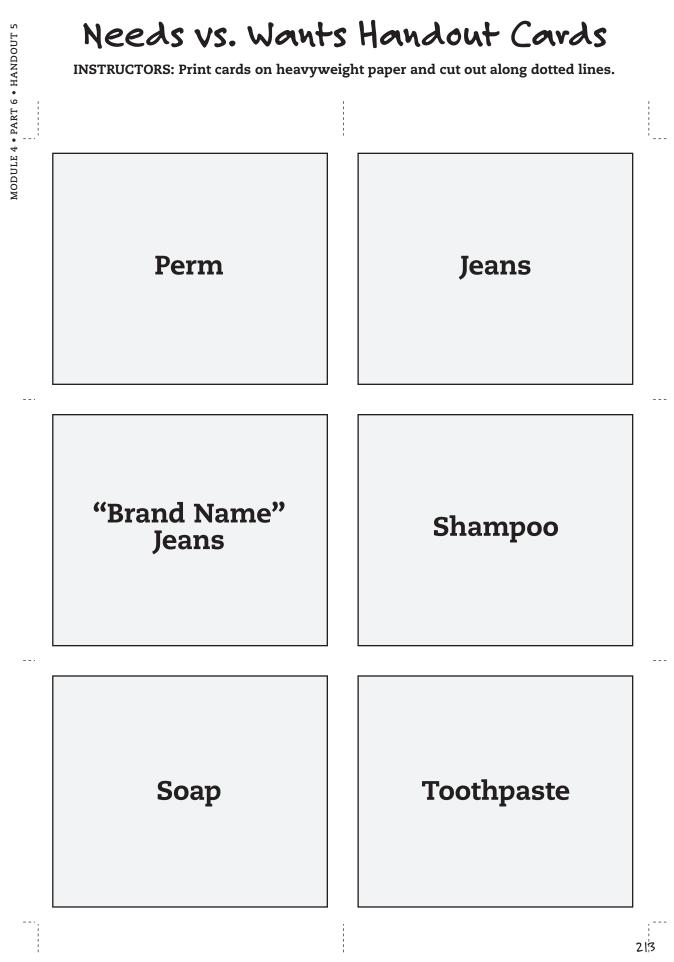
After each category, list each expense you have.

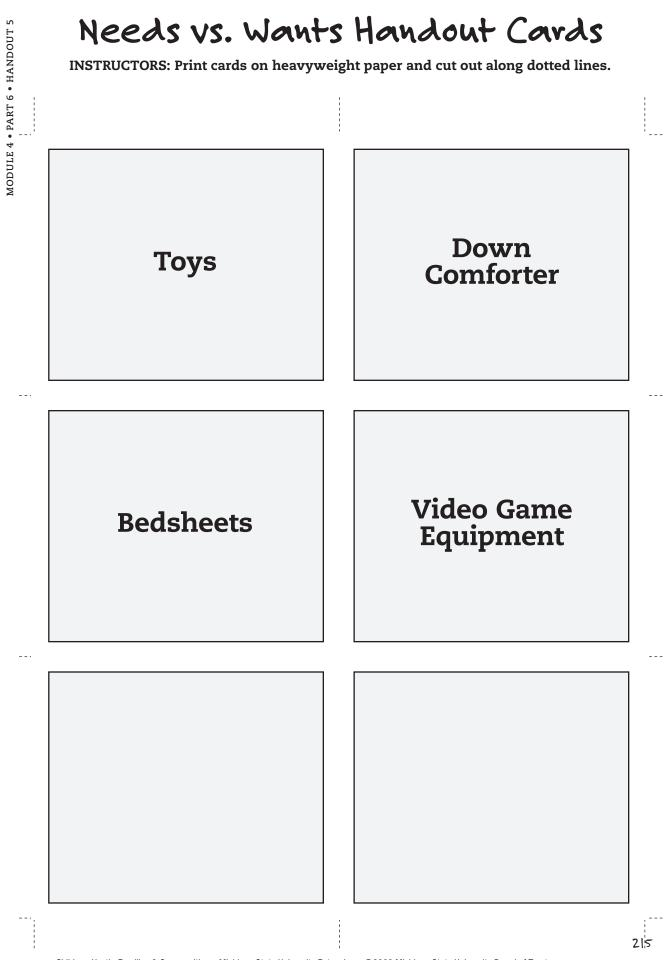
Housing	
Transportation	
Food	
Clothing and Personal Care	
Health Care and Insurance	
Education	
Recreation and Entertainment	
Contributions and Church	
Credit Payments	
Savings	
Child Care	
Other: Family and Friends, Gifts, Tobacco, Alcohol, Lottery	




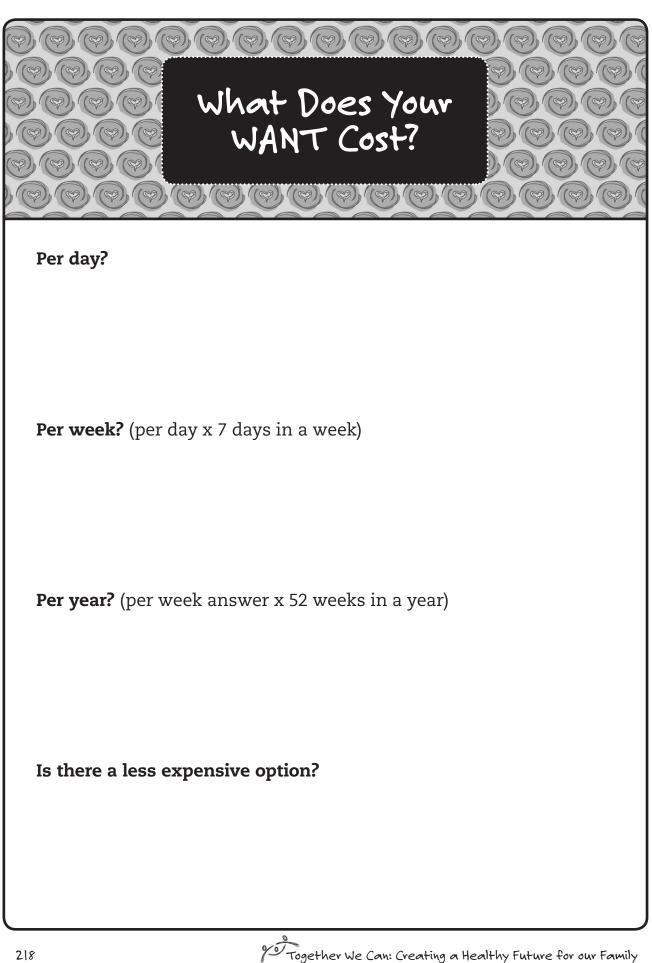










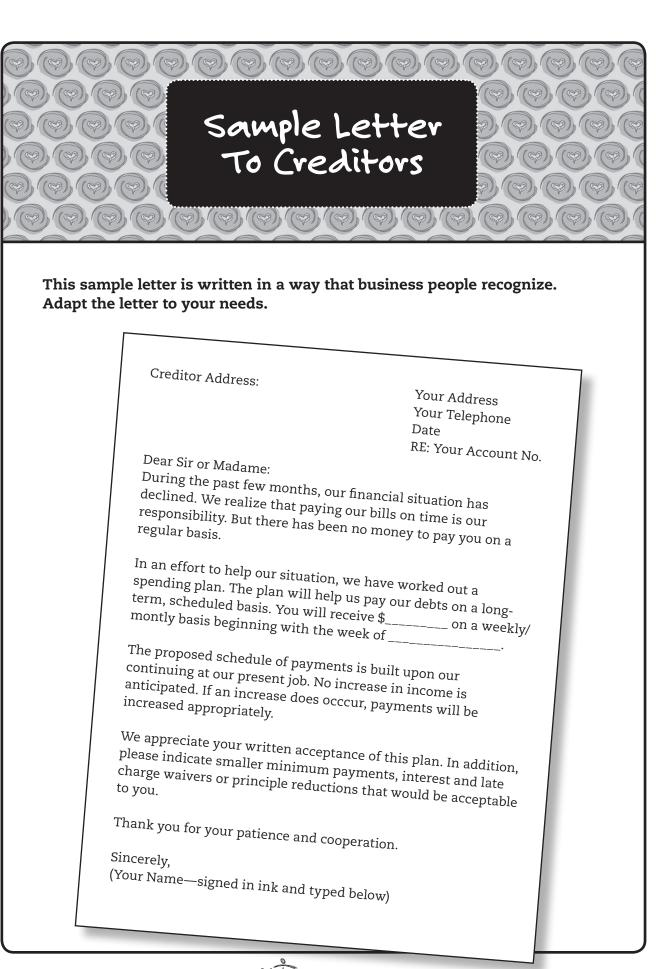


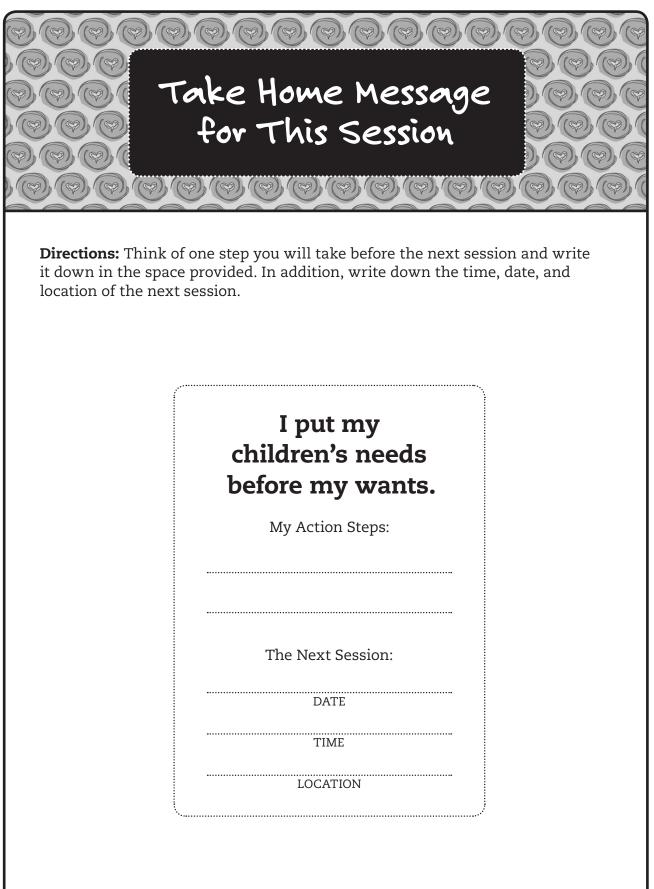
"On The Path" Communication Handout

Complete one handout for each past due bill.

DATE:	ACCOUNT NUMBER:
NAME OF COMPANY:	
COMPANY ADDRESS:	
COMPANY PHONE NUMBER:	
PERSON I TALKED TO:	
AMOUNT OF PAST DUE BILL:	
REASON BILL IS PAST DUE:	
What I need to know:	
What questions do I nee	d to ask?
L	
Action to be taken:	
BY.ME:	
BY.THEM:	
Do we need to meet or t	alk again?

PTogether We Can: Creating a Healthy Future for our Family





Together We Can: Creating a Healthy Future for our Family