Northern Michigan FruitNet 2016 Northwest Michigan Horticultural Research Center

Weekly Update

FruitNet Report – July 26, 2016

CALENDAR OF EVENTS

8/3 MSU CA Clinic 2016

Boulder Creek Golf Club in Belmont, Michigan

8/25 NWMHRC Open House

What's New?

- Northwest Michigan Fruit Regional Report July 26, 2016
- Michigan spotted wing Drosophila report for July 22, 2016
- Managing apple maggots with insecticides
- SWD Trap Update July 21, 2016

Northwest Michigan Fruit Regional Report – July 26, 2016

Nikki Rothwell and Emily Pochubay, Michigan State University Extension

GROWING DEGREE DAY ACCUMULATIONS AS OF July 25, 2016 AT THE NWMHRC

Year	2016	2015	2014	2013	2012	2011	26 Yr. Avg.
GDD42	2100	1956	1857	2059	2565	2001	2030.6
GDD50	1348	1216	1162	1367	1702	1288	1283.9

2016 Growth Stages as of 7/26/16

Bartlett Pear - 43 mm fruit

Potomac Pear – 42 mm fruit

Mac – 45 mm fruit

Gala – 50 mm fruit

Red Delicious - 59 mm fruit

HoneyCrisp – 55 mm fruit

Montmorency – Harvested

Balaton – 23 mm fruit

Hedlfingen - Harvested

Gold - Harvested

Napolean – Harvested

Riesling - Green fruit

Crop and Weather Report

The weather continues to be hot and relatively dry across the region. In addition to the heat, the region has also had humidity on the higher side. Daytime temperatures have consistently been in the mid to high 80s and into the low 90s. Nighttime temperatures have also been higher than we typically see in northwest Michigan: high 60s into the low 70s degree F. We have accumulated 2100GDD base 42 and 1348GDD base 50. These accumulations are slightly higher than our 20+year average. We received rainfall across the region last Thursday (21 July), and here at the NWMHRC, our Enviro-weather station reported 0.41". We also had a hint of rainfall here at the station on 24 July: 0.02". The region is quite dry, and there is little rainfall in the near-term forecast.

Tart cherry harvest is in full swing, yet some growers are still harvesting sweet cherries. The season has been incredibly compressed with the warm conditions. There is a lot of fruit out in the orchard, and harvest has been quite slow going. With the large crop, processing facilities have been pressed to take on all the large amount of fruit, so they

are moving at a slower pace as well. Removing this season's entire crop in a timely manner will be a challenge for the region. The heat is also hastening ripening, and these high temperatures are causing hail-damaged fruit to show more bruising. Recent high winds also likely impacted overall fruit quality.

Pest Report

Last week, we detected a few spotted wing drosophila larvae in large intensive samples for research projects in sweet and tart cherries. We have also had reports of SWD larval infestations of sweet cherries in blocks that were harvested two weeks ago. Larvae have been detected in young tart cherry blocks that were not intended for harvest and that were managed minimially for SWD. Finally, we have been finding SWD larvae in several alternate hosts including honeysuckle and brambles in the last few weeks. We encourage growers to continue SWD management with tight intervals of effective materials and to reapply materials as necessary. This is not the time to stretch intervals between applications or from the last application until fruit will be harvested. Growers will need to be diligent with spray programs to minimize the potential for larvae in fruit. Growers should be aware that SWD egg-laying will continue until there are no suitable host fruit available. Unlike some of our more familiar fruit pests (ex. Cherry fruit fly), SWD has multiple generations per season on many different hosts throughout the landscape, and all lifestages (i.e. eggs, larvae, adults) of this pest can be present at the same time within an orchard. SWD has been particularly challenging for the industry this season as growers and processors are trying to balance harvest dates, quotas, spray coverage, and managing unharvested fruit. The NWMHRC found that crushing or destroying cherry fruit on the ground results in fewer larvae compared with fruit that are left intact on the ground (How to manage unharvested or diverted cherries). Growers will need to decide whether destroying unharvested intact fruit is necessary for minimizing SWD populations in their orchard or adjacent orchards.

Cherry fruit fly activity is ongoing albeit at low numbers in the region. We have had reports that CFF numbers are the lowest that they have been in recent years. This pest was not detected at the research station this week.

Very small obliquebanded leafroller (OBLR) larvae were found in low densities in commercial sweet and tart cherry orchards last week. We observed these larvae under a microscope while sampling for SWD larvae in fruit. Adult OBLR numbers remain low in cherries (7 moths per trap), but higher than they have been in the last three to four weeks. OBLR counts in the station's apples continue to be low this week with a total of one moth per two traps.

American plum borer (APB) moths are approaching or at peak flight of the second generation with an average of 11 moths per trap. Lesser and greater peachtree borer numbers were slightly higher this week with 15 and 8 moths per trap, respectively.

The first apple maggot adults took flight within the last week; we found an average of four AM per trap at the station. The NWMHRC is currently using yellow baited sticky

boards for pre-oviposition monitoring of AM. However, previous research has shown that a red sticky sphere baited with fruit essence more effective than the yellow baited sticky board for AM monitoring, particularly as fruit turn color and AM begins laying eggs.

Codling moth second generation adult flight is underway and trap numbers were higher this week compared with previous weeks. We found an average of 2.5 moths per trap, a total of five moths in two traps at the station. Some growers set second generation biofix over the weekend.

SWD Trap Update – July 26, 2016

*May and June catches have been removed from table

7/25	NWMHRC	Tarts Tarts	<mark>31</mark>
<mark>7/26</mark>	<mark>Manistee</mark>	<mark>Sweets</mark>	<mark>32</mark>
<mark>7/26</mark>	Benzie	Grape, tarts, raspberry, honeysuckle, mulberry	<mark>286</mark>
<mark>7/26</mark>	Elk Lake Rd.	Tarts, raspberry	<mark>51</mark>
<mark>7/26</mark>	Yuba	Sweets	<mark>3</mark>
<mark>7/26</mark>	Old Mission	Tarts, sweets, Raspberry, honeysuckle	<mark>110</mark>

= New catches

Total catches per region:

Centerville Twshp. - 287 S. of Suttons Bay - 88 Old Mission - 178 M-72 W corridor - 31 Elk Lake Rd. – 138 N. of Suttons Bay – 11 Eastport - 1 Northport-Omena – 549 Benzie – 824 Yuba – 8 Bingham – 3 East Leland - 11 E. of Suttons Bay – 1 Manistee – 191 S. of Elk Rapids – 21 NWMHRC - 48 Bingham - 3 ***Abandoned block in Centerville – 293 Stoney Point - 49 Williamsburg – 5 Leland – 2 N. of Elk Rapids - 1 S. part of Grand Traverse Co. - 15

Navigating Diversion, Crop Insurance, and NAP Decisions for Damaged Tart Cherries

Use these guidelines to assess which scenario is the most economical for your farm business; growers are recommended to contact crop insurance agent or Farm Service Agency (FSA) for further assistance.

N. Rothwell and E. Pochubay, NWMHRC
J. Bardenhagen and J. Nugent, MSUE Emeriti

With the large crop and recent hailstorm, growers will need to make decisions regarding the marketability of the crop. This year is somewhat different from years past as there is now tart cherry crop insurance, which was an addition to the most recent farm bill. Last year, growers in SW Michigan had similar considerations with crop insurance when they were hit with hail and high winds. Additionally, diversion credits may be worth more than in past years; at this time, we have heard diversion credits may be worth \$0.10-0.17 per pound. We worked through the following scenarios taking the following into consideration: diversion, CAT (Basic NAP), Buy-up NAP, and tart cherry crop insurance.

The first step in this decision-making process is to determine if the crop is marketable; some growers may have taken this step already. Crop marketability depends on whether the whole orchard is damaged and is a total loss or if there is only partial damage to a block with some salvageable fruit. Growers should contact their processors

to assist with this decision, and in many cases, the processor will determine if the crop is harvestable. However, if the damage is bad enough, the adjustor may be able to determine if the crop is salvageable. For any policy (NAP, crop insurance, etc.), the block needs to have a 'salvage value of zero', and an adjustor or processor needs to reject the fruit with some documentation that the fruit cannot be salvaged. If a processor has determined the block is not salvageable, then the grower must contact the adjustor. The fruit must be *on the tree* for an appraisal. Adjustors want to make sure the grower did everything he or she could to produce the crop. Growers may need to provide adjustors with a letter from the processor stating that the crop is not marketable.

If the whole orchard is a total loss, and if the grower has tart cherry crop insurance, there are a few options to consider. The Risk Management Agency (RMA) decided that growers with crop insurance will receive 80% of the National Agricultural Statistics Service (NASS) price for the 2016 season, and they will not consider any revenue from diversion credits. The RMA felt that there was no consistent price for diversion credits, so they will not count these credits against crop insurance. Growers will simply receive 80% of the NASS price.

Tart cherry crop insurance is a revenue policy, and the guarantee is based on the coverage a grower chooses (50-75%). The grower should have received a piece of paper that states the guarantee that was set in November 2015. If a grower has both the basic NAP and crop insurance, he or she cannot collect from both crop insurance and NAP. If you have already taken money from NAP, the grower will have to pay it back if he or she is receiving money from crop insurance.

Growers should keep their potential yield in mind with this large crop. If a grower shakes ¾ of his acreage, the yields off the harvested portion of the farm may be larger than a grower's historical yields that could result in disqualification of the grower's crop insurance guarantee. Hence, growers will need to determine the total guarantee for crop insurance using the following formula:

Avg price (ARH) x acres x coverage level = total \$ guarantee

If a grower has higher yields in 2016, and he harvests only a portion of his total acres, the yield off the harvested acres multiplied by the NASS price (NASS is used in crop insurance rather than the FSA price that uses an Olympic average) = revenue that may exceed the guarantee. In this case, diversion might be an option on the acres that will not be harvested. Growers should talk with their crop insurance agent to help him or her run the numbers.

If the orchard is determined to be a loss by an adjustor and the grower has Basic NAP, the loss has to be above 50% of the grower's average yield (APH) in order to kick in the policy. Growers should use the following formula to calculate their expected revenue:

Growers should pay particular attention to their yields this year as yields are higher in most orchards compared with past years. For Basic NAP, average yield is calculated as an average of the past 10 years of production (i.e. 2006 -2015). Growers should look at 2016 production in the orchard and compare it to past production as this year's yields may influence the decision to use the Basic NAP or diversion certificates. If there is partial damage to the orchard, and 50% of the normal production is lost, the yields will likely be high enough to offset Basic NAP because it is a production policy. A CIAB representative can help determine the tart cherry yield in an orchard.

If the tart cherry block has some salvageable production, and the grower has the Buy-up NAP, he or she can buy up from 50% coverage all the way up to 65% coverage. For example, if a grower has 65% coverage on Buy-up NAP, he or she has to have marketable yield of 65% of the grower's APH (10-year average yield) for the policy to kick in. With this policy, growers should use the following formula:

Avg. Yield (APH) x acres x % coverage x \$0.32 (FSA price) x 80% (for non-harvest)

There are two differences between Basic NAP and Buy-up NAP. First, a grower can choose to purchase more coverage in Buy-up NAP than the mandatory 50% coverage in Basic NAP. But, perhaps the greater advantage to Buy-up NAP is that growers will be paid on 100% of the FSA price rather than 55% of that price in Basic NAP.

NAP is a policy based on marketable yield, and crop insurance is based on revenue. In the case of NAP, if diversion certificates are acquired and sold, then the crop is considered marketable and is not eligible for NAP. Whereas crop insurance allows the sales of diversion certificates as a means to capture some revenue, but this revenue will be considered when calculating the qualifying indemnification.

In summary, growers can use these steps to determine how to proceed with damaged orchards:

- 1. Determine if the crop is marketable or if part of the block is salvageable.
- 2. Estimate yield of salvageable fruit.
- 3. Use the aforementioned formulas to calculate the estimated revenue based on the different policies.
- 4. Lastly, growers are recommended to contact FSA and/or crop insurance agent to help calculate the expected values from the different options.

Again, growers need to consider their production for 2016 to determine which compensation scenario will be the most beneficial for their business.

Recommendations on How to Manage Unharvested or Diverted Cherries

Growers that will not harvest a block of cherries should remove fruit from the trees and physically destroy it in an effort to reduce SWD populations.

N. Rothwell, E. Pochubay, and K. Powers, NWMHRC

As growers are currently assessing their crops after the recent hailstorm, there are many considerations for how to handle cherries left in the orchard. This year, some growers will not be able to commercially harvest the crop due to the level of damage to the fruit caused by the recent storm. Additionally, because this year's crop is large, some growers will be diverting fruit to obtain diversion credits. In either case, fruit that are left hanging on the tree due to damage or diversion will be a potential breeding ground for spotted wing drosophila (SWD). Last season, there were cherries infested with SWD larvae, and as a result, growers have been diligent with SWD management programs this season. However, now that we are in the home stretch and in the midst of cherry harvest, growers are wondering what to do with fruit that will not be harvested. The NWMHRC has a trial currently underway to help guide growers on handling a cherry crop that will be left in the orchard.

Hypothesis. We hypothesized that fruit shaken to the ground and physically destroyed would decay and dry out faster than leaving fruit intact—either on or off the tree; dried up/destroyed cherries would be a less suitable host for SWD reproduction and regeneration.

Methods. Ripe, unsprayed Montmorency tart cherries were collected on 7 July 2016. Fruit were collected without stems, and the cherries were placed in a windrow in the

center of the sod row middles. Piles of fruit (~2 quarts of fruit) were placed in a straight line along the sod row middle in an attempt to mimic the piles of cherries that come off the conveyer of a harvester and drop onto the orchard floor rather than into a cherry tank. We put fruit down into two lines in the orchard; we smashed one line of fruit and left the other line of fruit intact. To simulate mechanically crushing or mashing of fruit by a farm implement, we positioned fruit in front of golf cart tires in the orchard row and drove over the piles of fruit (Figure 1). Because the tires of the golf cart were smaller than tractor or truck tires, we ran over the fruit twice with both front and back tires. We collected samples of smashed and intact cherries at 1D, 3D, 5D, and 7D after they were either smashed or placed intact on the ground (Figures 2-7). Each treatment was replicated



Figure 1. Piles of fruit placed in the orchard row and then driven over by the golf cart.

five times. Following each collection timing (1D, 3D, 5D, 7D), the smashed and intact fruit were brought back to the laboratory and exposed to SWD adult flies. We placed a 4" x 4" square of fruit into bioassay containers (Figure 8). Fruit were placed directly onto a plastic mesh 'net' inside a sandwich size plastic container; the mesh and fruit

were placed on top of a small sponge to soak up extra moisture. The 4" x 4" square of fruit that was placed on top of the mesh was approximately 1" in depth. Five male and five female SWD were added to each container. The number of SWD larvae per sample was counted after eight days for each of the collection timings (Figure 9).





Figures 2 and 3. Fruit crushed by golf cart (left) and intact fruit (right) on day of harvest.





Figure 8. Fruit placed into shallow bioassay containers for exposure to SWD adults.

Figures 4 and 5. Crushed (left) and intact fruit (right) on day 5.



Conclusions. Results indicated that crushing the fruit in the orchard reduced the number of SWD larvae at all timings, 1D, 3D, 5D, and 7D after the initial crushing of fruit. Data showed that physically destroying fruit will be effective in reducing the SWD population in orchards where fruit will be left in orchards due to hail damage or

diversion. However, growers should note that our experiment was completed during a relatively warm spell. During the duration of this trial when the fruit would have been in the orchard (7 July-13 July), the average temperature was 73.8 degrees F. There were three rain events, and the NWMRHC received 0.27" on 8 July and 0.01" on 11 and 12 July. We also had heavy dews on most mornings during this trial period.

At this time, we recommend that growers who will not harvest a crop should put fruit on ground and smash or destroy the cherries as best as possible. An option for removing the fruit would be to use a traditional shaker (both halves of a double incline or a one-man shaker), and windrow the cherries to the center of the sod row middle. We crushed our fruit with a traditional tire (small tread), but flail mowers or cultipackers may work even better for destroying intact fruit. Tractor tire treads may be too deep for adequately crushing fruit, and smaller 'piles' of fruit are more easily crushed than deep piles of cherries.

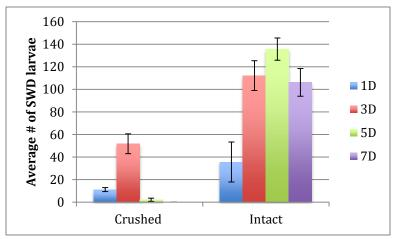


Figure 10. Average number of SWD larvae observed in 5 replications of crushed and intact fruit collected at 1D, 3D, 5D, and 7D after crushing or placing intact fruit on the ground.

Managing apple maggots with insecticides

Insecticide selections should include consideration of apple maggots when present. Posted by <u>John Wise</u>, Michigan State University Extension, Department of Entomology, MSUE News

High levels of <u>apple maggot</u> adult emergence have been detected at the <u>Michigan State University Trevor Nichols Research Center</u> in Fennville, Michigan, following rainfall events over the last week. Controlling apple maggots has been traditionally achieved with organophosphate (OP) insecticides, like Imidan. Synthetic pyrethroid compounds, like Asana, Warrior, Danitol, Battalion, Mustang Max and Baythroid, are also toxic to adult fruit flies, but are generally viewed to be moderately effective because they have a shorter field residual.

There are several reduced-risk and OP-replacement insecticide products that include apple maggots on their labels. The neonicotinoids Belay, Admire and Assail are labeled for apple maggot control. They have limited lethal action on adult apple maggots, but provide strong curative activity on eggs and larvae. The Spinosyn compounds Delegate and Entrust are active on apple maggots when ingested, but have shown to be only fair control materials in field trials with high pest pressure, thus are labeled for apple maggot suppression only. The Diamide compound Exirel is active on apple maggots, and is labeled for population suppression. Leverage, Voliam Flexi and Endigo are pre-mix compounds that are labeled for apple maggot control.

	Summary of	f insecticides	used to con	trol apple m	aggots	
Compound trade name	Chemical class	Life-stage activity	Effectiven ess rating on apple maggot**	Residual activity	Mite flaring potential	Effectiveness rating on codling moth**
Imidan	Organophosphate	Adults and curative	Excellent	14+ days	Relatively safe	Excellent
Asana, Warrior, Danitol, Mustang Max, Baythroid, Battalion	Pyrethroid	Adults	Fair-Good	7-10 days	Highly toxic	Fair
Delegate, Entrust*	Spinosyn	Adults	Fair	7-10 days	Moderate toxicity	Fair-Excellent
Assail, Belay, Admire	Neonicotinoid	Adults and curative	Good- Excellent	10-14 days	Relatively safe - Moderate toxicity	Good- Excellent
Exirel	Diamide	Adults	Good	10-14 days	Relatively safe	Excellent
Leverage	Premix (pyrethroid + neonicotinoid)	Adults and curative	Excellent	10-14 days	Highly toxic	Fair-Good
Endigo	Premix (pyrethroid + neonicotinoid)	Adults and curative	Good	10-14 days	Highly toxic	Good
Voliam Flexi	Premix (diamide + neonicotinoid)	Adults and curative	Excellent	10-14 days	Relatively safe- Moderate toxicity	Excellent

^{* &}lt;u>OMRI</u>-approved for organic production.

^{**} Effectiveness rating of insecticides as noted in MSU Extension bulletin E0154, "2016

Dr. Wise's work is funded in part by MSU's AqBioResearch.

Michigan spotted wing Drosophila report for July 22, 2016

Big jump in trap catches this week – high risk of infestation expected across the state – susceptible crops must be protected.

Posted by <u>Julianna Wilson</u>, Rufus Isaacs and Larry Gut, Michigan State University Extension, Department of Entomology, MSUE News

This is the Michigan State University Extension spotted wing Drosophila (SWD) Statewide Monitoring Network report. Out of the 148 traps collected during the week prior to July 21, 1,426 females and 1,270 males for a total of 2,696 SWD flies were captured from 110 traps, or 74 percent of the traps being monitored. That is a 79 percent increase over last week.

As of this week, SWD adults have been captured in traps baited with commercial lures in strawberry (Berrien, Livingston, Macomb, Ottawa Counties), blueberry (Allegan, Berrien, Ottawa and Van Buren Counties), raspberry (Allegan, Berrien, Ingham, Kalamazoo, Macomb, Ottawa, Van Buren Counties), grape (Benzie, Berrien, Grand Traverse, Leelanau, Van Buren Counties), cherry (Allegan, Antrim, Benzie, Berrien, Grand Traverse, Leelanau, Lenawee, Kent, Macomb, Manistee, Monroe, Oceana, Van Buren Counties), and peach (Berrien, Kent County) blocks.

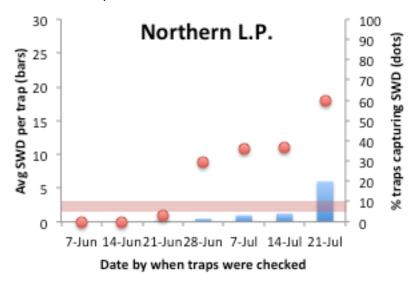
Table 1. The regions that are being monitored for SWD in 2016, how each region is defined (by the
counties listed), the number of sites in each region, and the cumulative total of SWD flies caught in
traps by region.

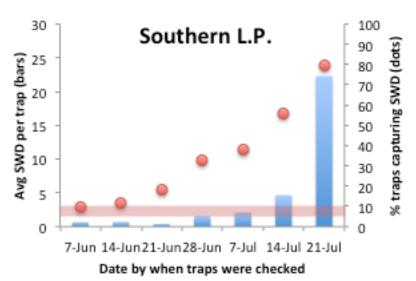
Region	Counties covered in the SWD monitoring network	No. sites <u>*</u>	Cumulative SWD Total	Avg SWD flies per trap <u>**</u>
SE	Genesee, Ingham, Lenawee, Livingston, Macomb, Monroe, Oakland	18	282	14
SW	Allegan, Berrien, Kalamazoo, Ottawa, Van Buren	79	3,047	27
Ridge	Ionia, Kent, Muskegon	13	147	3
WC	Mecosta, Oceana	9	43	5
NW	Antrim, Benzie, Grand Traverse, Leelanau, Manistee	60	358	6
	Grand Total:	179	3,877	18

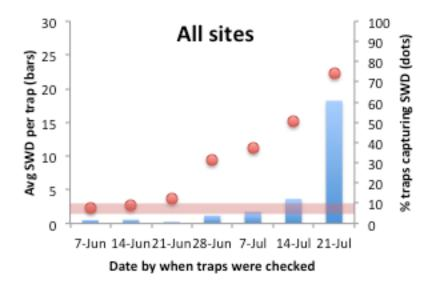
^{*} Note: not all sites are monitored each week.

^{**} Average is for the week ending July 21, 2016

Average trap catch over the entire network is now over 22 SWD flies per trap in the southern part of the Lower Peninsula and 6 SWD fly per trap in the northwest counties. Traps catching the most flies came from the southwest region, which had an average of more than 27 SWD flies per trap. Some southwest Michigan sites reported more than 100 SWD flies per trap. Ripening fruit throughout the state are at high risk for infestation if not protected.







Bars represent the average number of SWD flies caught in monitoring network traps each week. Dots represent the percent traps that captured SWD that week. The shaded bar across each graph represents the proposed threshold for triggering management of the pest in susceptible crops. Northern L.P. encompasses all network traps in counties north of and including Clare in the Lower Peninsula (n = 37 traps this week). Southern L. P. encompasses all network traps in counties south of Clare in the Lower Peninsula (n = 111 traps this week).

Traps in the network are baited with commercially available lures and placed in susceptible crop fields or orchards – or in a location adjacent to susceptible crops – in areas where SWD infestation has been recorded in the past. Commercial plantings include strawberry, blueberry, raspberry, grape, tart and sweet cherry, peach and plum. Counties included in the 2016 trapping network are Allegan, Antrim, Benzie, Berrien, Genesee, Grand Traverse, Ingham, Ionia, Kalamazoo, Kent, Leelanau, Lenawee, Livingston, Macomb, Manistee, Mecosta, Monroe, Muskegon, Oakland, Oceana, Ottawa and Van Buren.

For the most current recommendations for monitoring this pest, please refer to "Monitoring traps for catching spotted wing Drosophila." You can find out more about how to identify and manage this pest in fruit crops by visiting MSU's Spotted Wing Drosophila website.

MSU CA Clinic 2016

The 2016 MSU Controlled Atmosphere Storage Clinic will be held at the **Boulder Creek Golf Club in Belmont, Michigan** on August 3, 2016.

The **Controlled Atmosphere (CA) Clinic** is organized by the Department of Horticulture

at Michigan State every other year to pass on new information relating to controlled atmosphere storage and warehousing of apple and other temperate fruit. The CA Clinic serves to facilitate communication between researchers, industry spokespersons, technical experts and packinghouse and storage operators. Attendees should expect to be brought up-to-date on the most recent scientific findings and related practical developments in the field of CA and refrigerated storage.

We are fortunate this year to feature **Drs. Jennifer DeEll (ONT)** and **Peter Toivonen (BC)**, two of the nation's leading experts on the storage of apples and other perishables. Presentations will deal broadly with the challenges of successful fruit storage and will highlight the storage of the Honeycrisp and other difficult to store apples. In the Great Lakes Region, we have begun to store Honeycrisp in CA storage - a practice that will likely become commonplace in the coming years. Importantly, an adequate storage strategy for Honeycrisp has been difficult to come by: sensitivities to low temperature and typical storage atmospheres have made this an extremely challenging fruit to store. In addition, there will be presentations by experts from MSU (Drs. Beaudry and Lu) and a number of technical updates from leaders of postharvest industries including Pace, Decco, Storage Control Systems, and AgroFresh.

Clinic Speaker Agenda, August 3, 2016 - Boulder Creek Golf Course/Meeting Rooms, Belmont, Michigan (updated July 22, 2016)

To register, visit: http://events.anr.msu.edu/MSUCA2016/; Doors open at **7:30 a.m.** and educational sessions begin at 8:30. Morning snack, lunch and breaks included. There is no charge for this event thanks to the generosity of our sponsors.

Time	Speaker	Affiliation	Presentation Title
8:30	Dr. Randolph Beaudry	MSU	Welcoming Remarks/Introductions
8:40	Amy Irish-Brown and Phil Schwallier	MSU	MSU apple assessment program - Year 1
8:55	Jennifer DeEll	OMAFRA, Ontario	Storing Honeycrisp - Harvista®, delayed CA, and more
9:25	Dr. Dana Faubion	AgroFresh, Lead R & D Manager, Yakima, WA	Introduction to AvantStore®
9:45	Chad	Decco/Essentiv/Uniphos	TruPick® – postharvest freshness
	Christopherson, Dr. Lynn Oakes, and Dr. Nazir Mir		management: the newest concept in 1-MCP delivery technology
10:05		Morning Break - vi	sit sponsor booths
10.00	D. D. C. T.	A	De la Caracteria de la
10:20	Dr. Peter Toivonen	Agriculture and Agri- Food Canada, Summerland, BC	Re-evaluation of approaches to assess apple harvest maturity
10:40	Ted Nulliner	Pace International	FYSIUM® - The Future of 1-MCP
11:00	Dr. Randolph Beaudry and Jim Schaefer	MSU	Dynamic controlled atmosphere storage (DCA)
11:30	Jim Schaefer	Storage Control Systems	Stress-Free DCA
12:00		Lunch Break - visi	t sponsor booths
12:45	Dr. Randolph Beaudry	MSU	CA injury in Empire and Honeycrisp: Control by diphenylamine and
1:00	Dr. Anand Pothula for Dr. Renfu Lu	USDA, MSU	preconditioning Development of a self-propelled apple harvest and automatic in-field sorting machine.
1:20	Dr. Jennifer DeEll	OMAFRA, Ontario	Storage disorders in Empire, McIntosh, and Gala
1:50	Fernando Edagi	AgroFresh, R & D	Harvista® Technology: Beyond Harvest
		Manager Wenatchee, WA	Management Tool
2:10	Dr. Peter Toivonen	Agriculture and Agri- Food Canada, Summerland, BC	What's new in apples from British Columbia? When to harvest and how they store
2:35	Afternoon Break - visit sponsor booths		
2:50	Debra Chester	MSU Occupational Health	CA Room Safety & Regulations
3:10	Ben Paskus for Dr. Randolph Beaudry	MSU	Revisiting hypobaric storage for perishable produce
3:30	Yuzhen Lu for Dr. Renfu Lu	USDA/MSU	A new imaging technique for enhanced detection of defects on apples
3:50	Dr. Randolph Beaudry		Sum up and thanks
	_ ~ ~ ~ ~ ~ ~ ~ ~ ~ ~ ~ ~ ~ ~ ~ ~ ~ ~ ~		

Noninsured Crop Disaster Assistance Program decision tool and instructional video

The development of risk management plans for farms should include consideration of crop insurance or NAP buy-up coverage.

Posted by Adam Kantrovich, Michigan State University Extension, MSUE News

Agricultural producers are bombarded with challenges when raising a crop. Risk comes from many areas, including labor market, market price volatility, geo-political issues and regulations. With revenue shortfalls from reduced yields, a farm may not have the income necessary to purchase inputs for the coming-year crop. Farmers need to use a number of risk management strategies that allow themselves to "hedge" for various scenarios that can lead to reduced or eliminated crop revenue.

For many farms, crop insurance is an option for the crops they raise. Crop yield and revenue insurance is administered through the Risk Management Agency (RMA) of the USDA and can be purchased through private crop insurance agents. This insurance provides most grain, oilseed and tree fruit farms with a variety of insurance contract options to protect against yield or revenue loss risks. Farms typically pay a premium that has been subsidized for participation in these types of programs. Although crop insurance increases per acre costs, it can provide additional revenue when needed due to losses incurred through weather and other events.

Unfortunately there are many for which crop insurance is not available. The Noninsured Crop Disaster Assistance Program (NAP) that is administered through the Farm Services Agency (FSA) of the USDA is available for crops not covered by crop insurance. A producer must sign-up through their local FSA office for NAP.

The NAP program provides loss risk protection for crops that are not insurable through commercial crop insurance or for crops that are in a "pilot" status, such as the Cherry Revenue insurance program. NAP may also be available if crop insurance does exist for a crop, but coverage is not available for your crop type or intended use such as fresh market versus processed market.

The 2014 Farm Bill made substantial changes to the NAP program. Previously the program was almost a pure catastrophic type of program with maximum coverage at 50 percent of a farms approved historical yield. Shortfalls were paid at only 55 percent of the NAP market price. Now NAP coverage can be purchased up to 65 percent of a farms approved historical yield with shortfalls being paid at 100 percent of the NAP market price. The NAP program has a maximum payment of \$125,000 per person and the premium is also capped at 5.25 percent of the yield guarantee valued at the NAP market price. Each crop does have a \$250 administrative fee in addition to the premium cost which means between the capped premium cost of \$6,563 per person and administrative fee of \$250 the most that would be paid is \$6,813 per person for a single

crop. However if you are a beginning farmer, a socially disadvantaged farmer, or limited resource farmer a producer may qualify to have the premium reduced by up to 50 percent and the administrative fee waived.

Michigan State University Extension, through collaboration with University of Illinois and FSA, developed a NAP Crop Eligibility, Premium, and Payment Estimator that producers can use to help determine if a farms crop(s) are eligible for the NAP program, what the premium would be, and an estimate of payments with a disaster. Adam Kantrovich of the MSU Extension Farm Information Resource Management (FIRM) team and Eric Fischer of the Michigan USDA-FSA developed a short instructional video on how to use the NAP Crop Eligibility, Premium, and Payment Estimator. These links and other relevant information can be found on the FIRM team Crop Insurance webpage, or the FIRM Team NAP Buy-Up Farm Bill webpage.

MSU Extension reminds you to always contact your trusted legal and tax advisors.

For further information, please contact akantrov@msu.edu or view the MSU Extension FIRM webpage or the FIRM team staff webpage to find your closest farm financial educator.

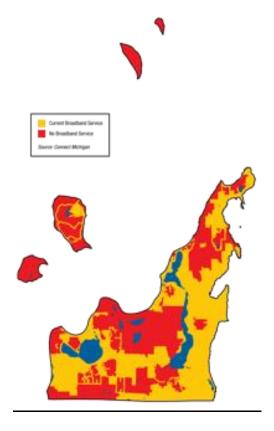


Figure 1. Leelanau County broadband availability, 2/2016

Leelanau Peninsula Economic Foundation Technology Committee Seeks Community Input!

High-speed Internet and broadband capabilities can no longer be considered a "luxury." Indeed, Internet is considered a utility and a critical necessity for schools, families, libraries, business owners, and emergency services personnel.

The Leelanau Peninsula Economic Foundation (LPEF) Technology Committee has partnered with *Connect Michigan* to survey Leelanau County residents and stakeholders to identify needs and priorities. The survey will be helpful to efforts designed to identify areas lacking broadband access and for developing mechanisms to promote expansion of services via attracting additional providers.

Connect Michigan has worked with providers to identify Internet needs throughout Michigan. In the image below, the areas shaded in red represent un-served, or inadequately served Leelanau residents. Areas shaded in yellow, according to Connect Michigan, have at least some level of broadband availability. As depicted, significant portions of Leelanau County are without adequate service.

The Technology Committee's Chair, Commissioner Patricia Soutas-Little, says, "Broadband is vital for so many businesses and residents. Leelanau County has such a diverse landscape, knowing current accessibility and resident needs, will help us plan for the future."

The Committee is striving to have survey result tabulated in early September. Survey results will be used to develop action plans and work with potential providers to address gaps and improved service goals. The Survey is open until September 3 and only takes ten minutes to complete. You can take the survey as a resident, business owner, or as a designated representative of another organization. The survey is available online at http://www.connectmycommunity.org/leelanau-peninsula/ or a paper copy can be obtained from any library or by calling the Leelanau Peninsula Chamber of Commerce at (231) 994-2202. For additional information about his effort, contact Patricia Soutas-Little at (231) 218-8496.

MSU Extension programs and material are open to all without regard to race, color, national origin, gender, gender identity, religion, age, height, weight, disability, political beliefs, sexual orientation, marital status, family status, or veteran status. Michigan State University is committed to providing equal opportunity for participation in all programs, services and activities.

WEB SITES OF INTEREST:

Insect and disease predictive information is available at: http://enviroweather.msu.edu/homeMap.php

This issue and past issues of the weekly FruitNet report are posted on our website: http://agbioresearch.msu.edu/nwmihort/faxnet.htm

60-Hour Forecast:

http://www.agweather.geo.msu.edu/agwx/forecasts/fcst.asp?fileid=fous46ktvc

Information on cherries:

http://www.cherries.msu.edu/

Information on apples: http://apples.msu.edu/

Information on grapes: http://grapes.msu.edu

Fruit CAT Alert Reports: http://news.msue.msu.edu