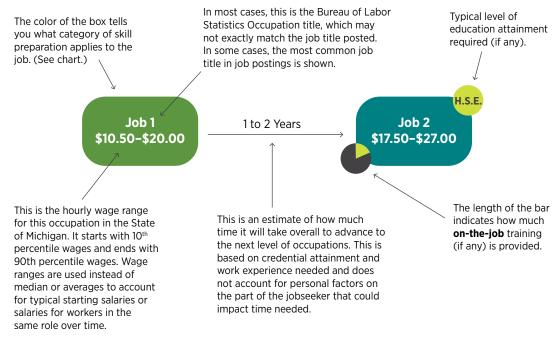
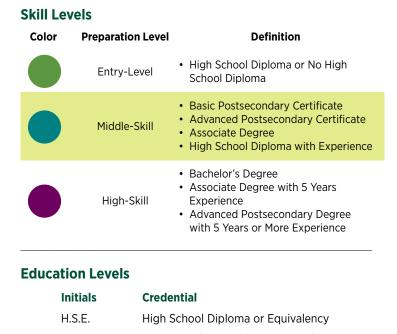
What are the career pathways for food inputs and services?

The maps below indicate the most common occupations in this field as well as wages, opportunities for advancement, typical time to advance, education required and on-the-iob training.

Michigan's Food System Career Pathway Map Key





| IIIItiais | Credential |
|--------------|-------------------------------------|
| H.S.E. | High School Diploma or Equivalency |
| P.A. | Postsecondary Nondegree Award |
| A.S. or A.A. | Associate Degree |
| B.S. | Bachelor's Degree |
| B.A. | Bachelor of Arts |
| B.B.A | Bachelor of Business Administration |
| | |

On-the-Job Training





on-the-job training

Notes:

This map is grounded in data collected on the State of Michigan. Other cities or regions may pay different wages or require different skills, credentials, or work experience depending on their local employers.

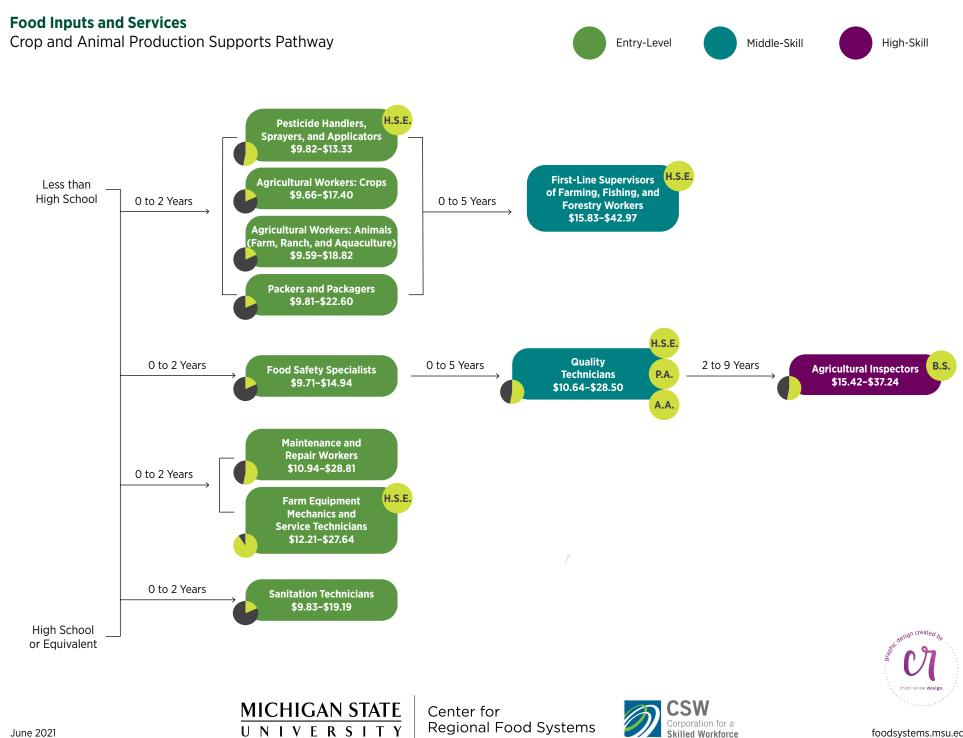
This map was derived using labor market information data sources, Emsi and Burning Glass from Labor Insight, in November 2020. This information includes the typical wages and requirements for jobs and might not exactly match the positions identified by jobseekers. The data included in these maps are constantly updated.



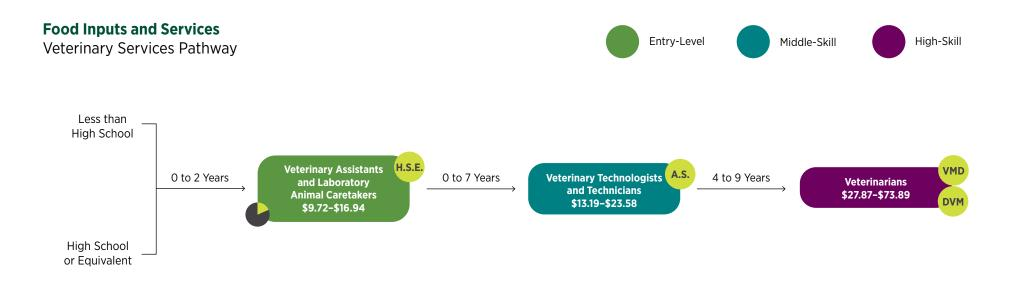
Center for **Regional Food Systems**







Skilled Workforce





MICHIGAN STATE

Center for Regional Food Systems



