Allegan County 4-H Cloverbud Horse Sheets EQUIPMENT



Michigan State University Extension programs and materials are open to all without regard to race, color, national origin, gender, religion, age, disability, political beliefs, sexual orientation, marital status, or family status.



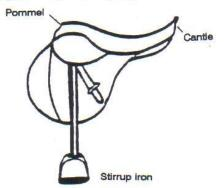
Equipment

The equipment needed is called "tack" or "gear". This includes the saddle, saddle pad or blanket, headstall and bit, halter and lead rope.

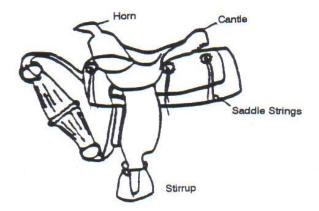
Saddles:

English and western saddles are the two most common types.

The English saddle is light weight and has a flat seat. It is padded and comfortable. It can be modified for use in pleasure riding, training, racing or jumping.



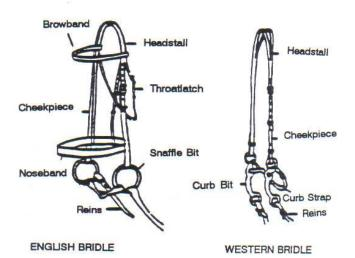
The western saddle is commonly used by cowboys and western stockmen. A western saddle provides comfort for all-day riding and enough strength to stand up under the strain of calf roping. Western saddles have fleece padding that helps protect the horse's back.



A blanket under the saddle keeps the horse's back and sides from becoming sore.

Bridles and Bits:

A bridle is a head harness for guiding a horse. It consists of headstall, bit and reins.



The headstall should be of strong leather narrow in width to cut down on weight.

The bit should be as light and as mild as is necessary to maintain control of the horse.

Wash the bit regularly to remove the debris that accumulates from the horse's mouth.

There are two main styles of bits.

0--0



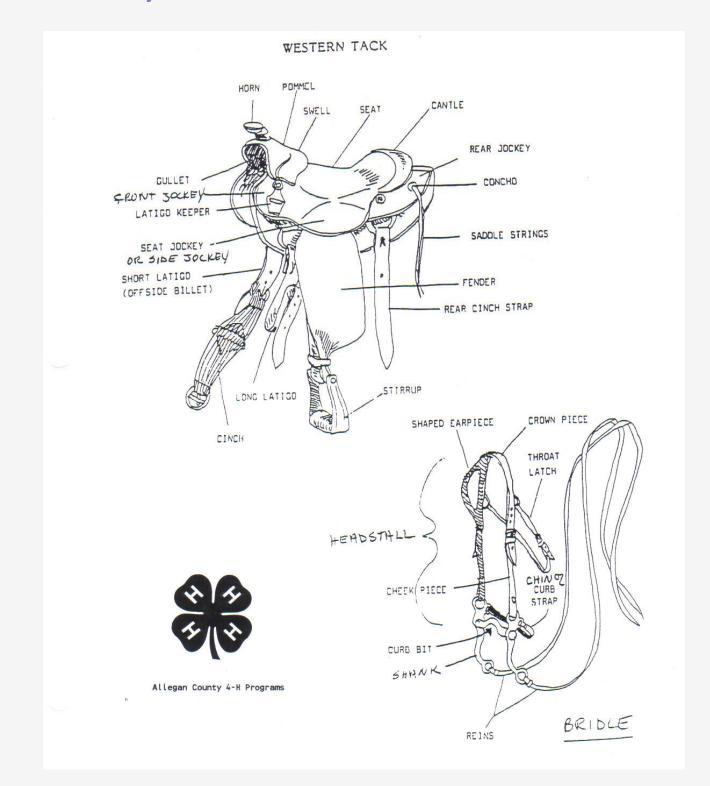
A snaffle bit works by simply pulling on the corners of the horse's mouth.

A curb bit works by leverage of a curb strap or chain under the horse's chin as well as the bit pressure in the mouth.

Variations in checkpieces and mouthpiece allow many different combinations

PARTS OF TACK

Your tack (the equipment you use for riding) should be fitted to you and to your horse. It need not be fancy or expensive but should be safe and well cared for. The way you take care of your equipment and your ability to talk about it and use it properly will show if you are a horseman or not. Tack comes in a variety of forms. Be familiar with the names and use of the kind you have.




DATE NAME WORD SEARCH-PARTS OF BRIDLE 4 New S 4 B R B B F -----P R E Art Ing K M A R F A A 1.1.1 E ----R B F B Х G R E S ()S P R P M E N B • B R K S A K 1. 1 3 -----К S F B Y R B 1. 11.94 K M 1.000 -and the - ----R 4 3 А R S S A R

WORD LIST: BIT BROW BAND CROWN CHEEK PIECES

-


NOSE BAND REINS THROAT LATCH



Tack is the equipment used on a horse.

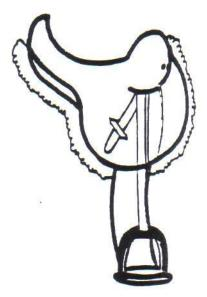
Color and cut out the tack on the next page.

Put the tack you want to use on the horse below.

















Cantle Pommel Seat Skirt Stirrup bar-0 Panel Stirrup iron-Tread of stirrup Flap iron Stirrup leather

ENGLISH SADDLE

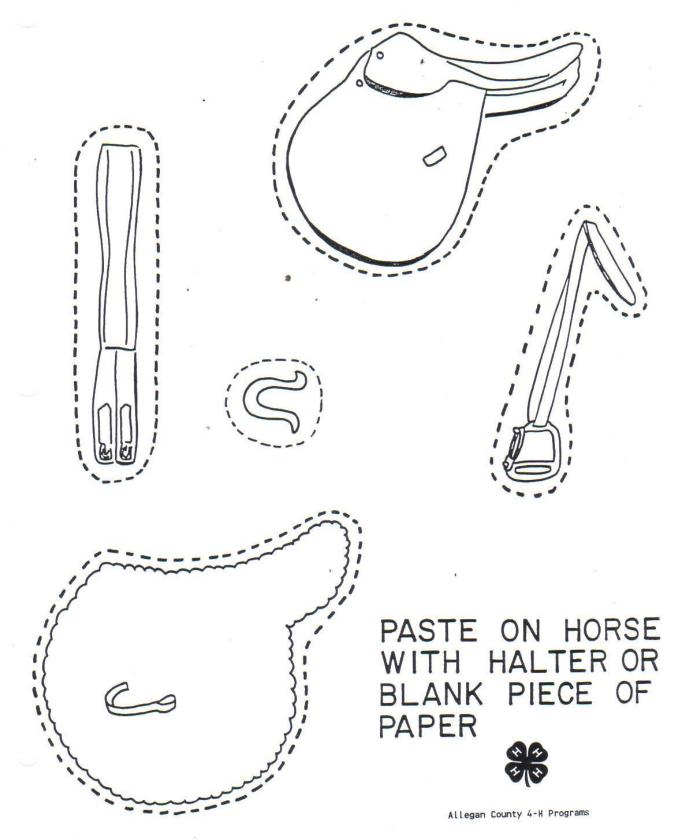


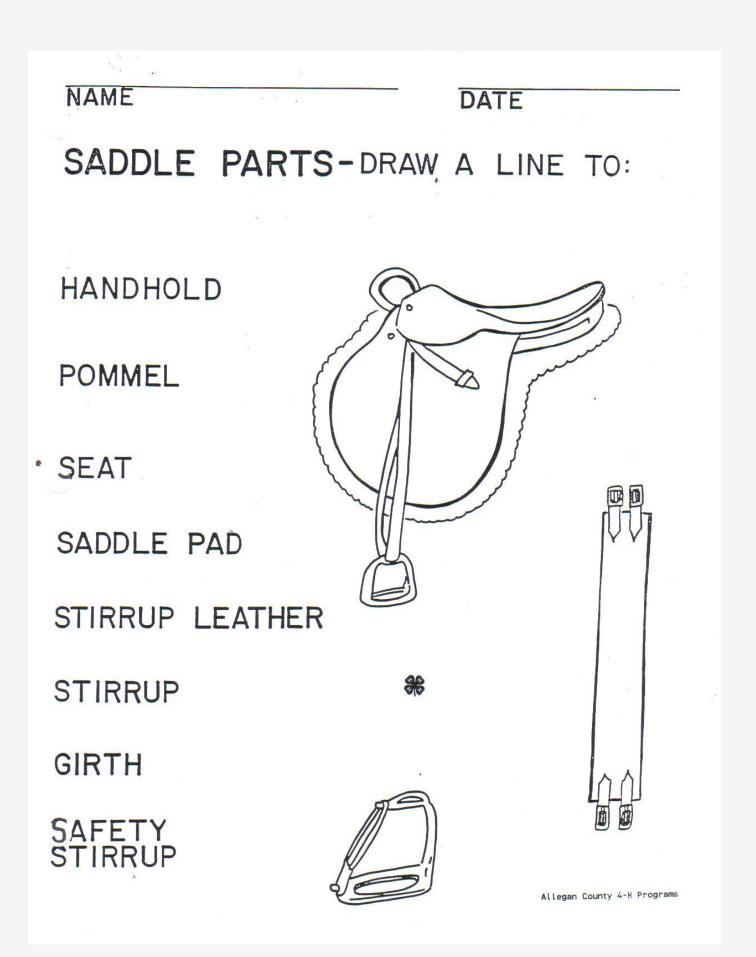
KNOW YOUR SADDLE FLANK CINCHA -- CONNECTOR STRAP SADDLE SERIAL NO. FLANK CINCHA BODY CENTER SEAL OF QUALITY TUNNEL LOOP LEATHER REAR RIGGING DEE CANTLE FLANK BILLET SIDE JOCKEY -SKIRT CANTLE FRONT SEAT BACK JOCKEY Allegan County 4-H Programs 3 1 6 W E FRONT GIRTH HORN NECK STIRRUP LEATHER TIE STRAP HOLDER TIE STRAP HORN CAP STIRRUP HOBBLE STIRRUP RIGGING -TREAD COVER FLEECE FENDER FORK OR JOCKEY FRONT SWELL FRONT GULLET

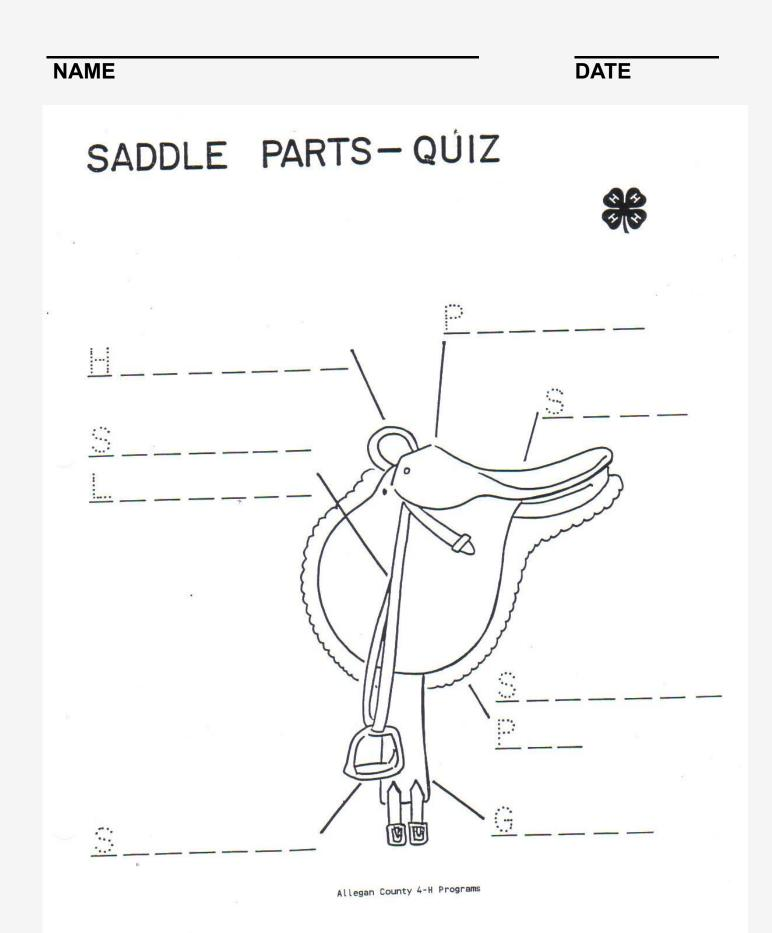


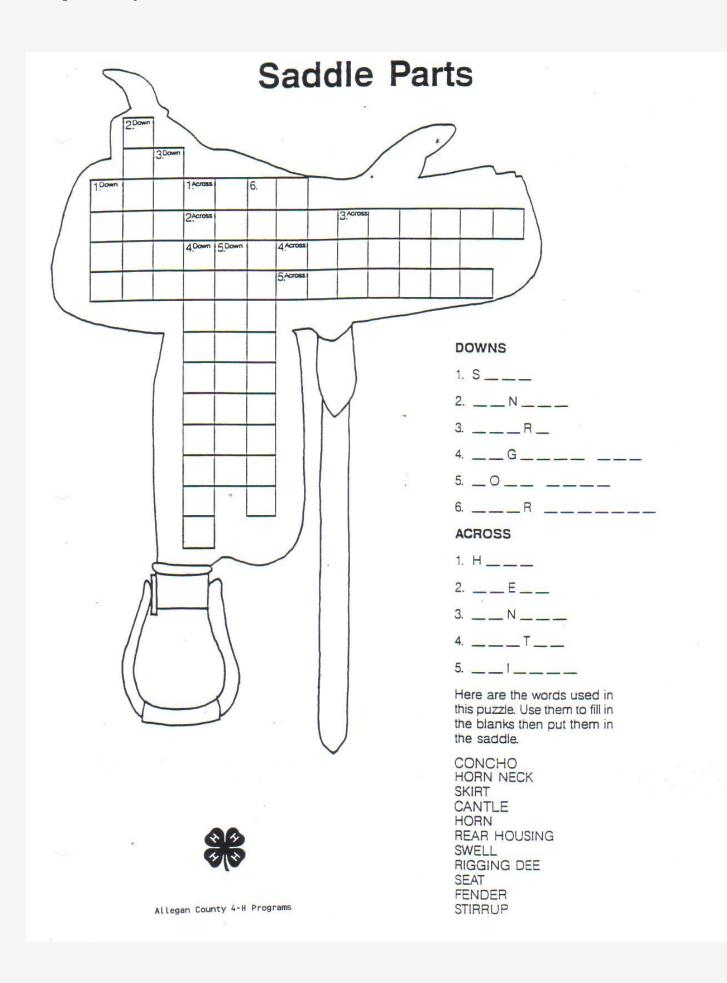


CUT OUT SADDLE PARTS

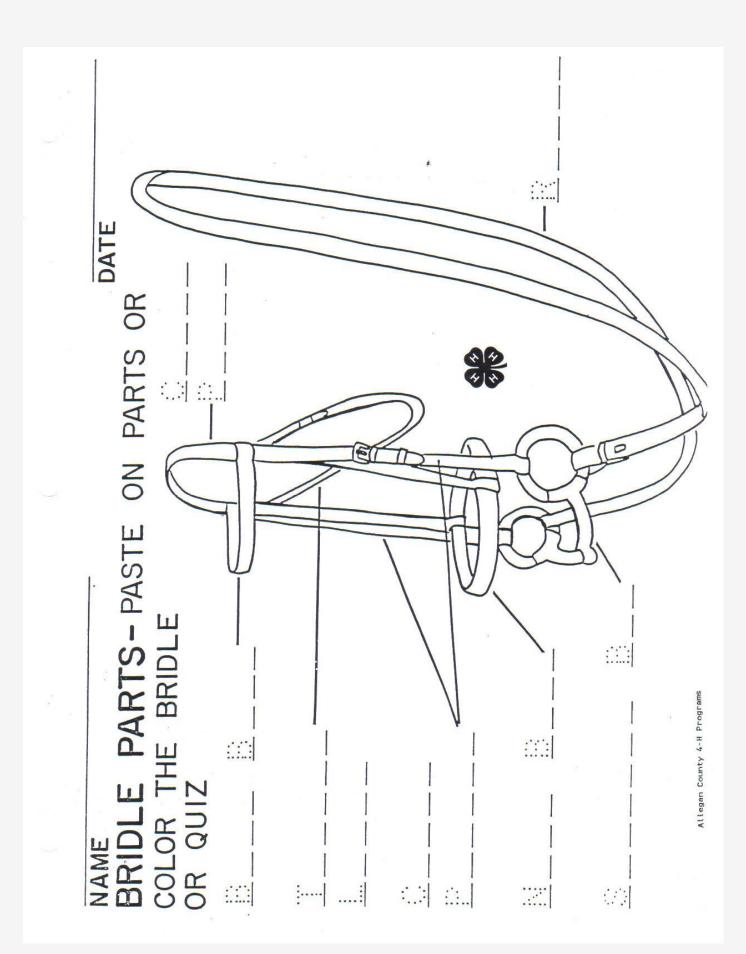


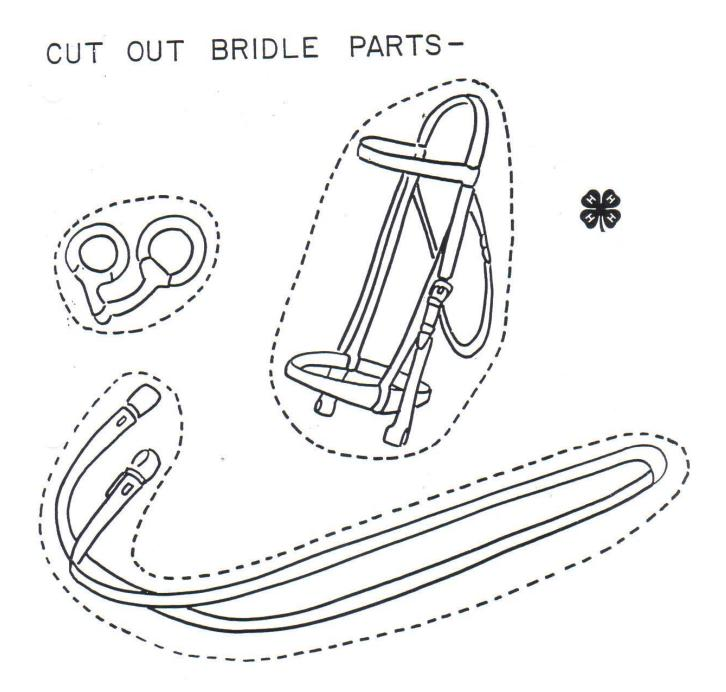






DATE BRIDLE PARTS- DRAW A LINE TO: Allegan County 4-H Programs THROAT LATCH CROWN PIECE SNAFFLE BIT BROW BAND NOSE BAND REINS NAME

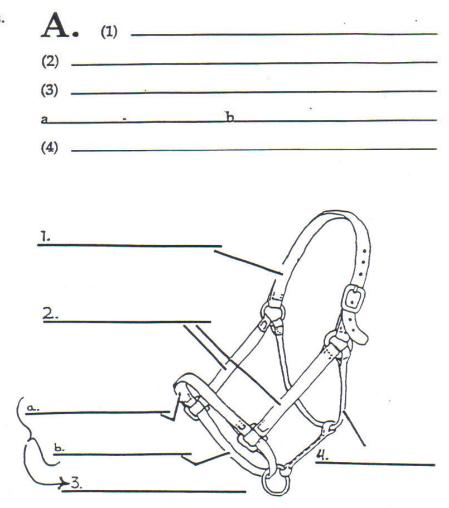




PASTE ON A BLANK PIECE OF PAPER OR ON BRIDLE "PASTE ON" PAGE

Q.

Label these parts.





| | and the second sec | | | | | | | | | | | | | đ. | | | | |
|---|--|-----|------|------|----|--|---|----|---|---|--|---|---|----|---|----|---|--|
| | | | Nan | ne - | _ | | | | | | | | _ | | | | | |
| | | | | | | | | | | | | | | | | | 4 | |
| | | | | ň | | | | | | | * | | | | | ** | 3 | |
| | Horse | e E | quip | ome | nt | | | | | | | | | | | | | |
| 2 | | | | | | +14-01-0 | | | | | | | | | | | | |
| | L | В | L | F | Q | M | D | A | P | E | С | E | E | L | F | | | |
| | I | С | U | R | R | Y | С | 0 | M | B | D | N | 0 | Т | S | | | |
| | 0 | S | V | S | Z | Т | E | K | С | U | В | R | U | S | H | | | |
| | S | W | E | A | Т | S | C | R | A | P | E | R | 0 | A | A | | | |
| | С | D | M | D | H | 0 | 0 | F | P | I | C | K | L | N | В | • | | |
| | F | E | E | D | T | U | B | M | U | D | G | Т | E | U | R | | | |
| | J | Q | R | L | P | I | Т | V | F | Z | E | 0 | F | E | Т | | | |
| | М | A | N | E | С | 0 | M | B | N | R | X | Η | Ρ | D | С | | | |
| | v | ⇒ K | D | S | L | E | A | D | Ι | В | R | I | D | L | E | | | |
| | E | J | S | 0 | I | V | 0 | С | L | G | V | E | W | X | L | | | |
| | S | A | Т | A | P | B | L | Q. | E | S | W | G | S | H | D | | | |
| | L | В | N | P | Ρ | J | C | P | G | B | K | N | Т | Z | D | | | |
| 6 | E | D | U | K | E | М | A | E | N | A | U | 0 | A | | A | | | |
| | A | L | v | A | R | 0 | Q | R | | E | L | P | | | S | с. | | |
| | D | J | M | L | S | R | N | D | L | C | T | S | J | H | I | | | |
| | | - | | | - | | | | | 4 | | | | | | | | |
| | Word List: | | | | | Bridle Brush Bucket Clippers Cloth | | | | | Lead Lunge line Mane comb Oil Saddle | | | | | | | |
| 6 | | | | | | Curry comb Feed tub Fleece pad Halter | | | | | Saddle soap Soap Sponge Sweat scraper | | | | | | | |

DATE

NAME

| | | SF | - AF | RCH | I – P | AR | TS | OF | s s | AD | DLI |
|----|-------------------------|-----|------|-----|-------|-----|-----|-----|-----|------------|-----|
| ſ | - | | - | | | B.I | * | C | - | N I | |
| | B | A | Ł | L | | | A | C | E | | |
| | 10.000 | S | T | E | E | X | - | M | B | S | |
| | | A | D | A | G | | R | T | H | E | |
| | No. of Concession, Name | E | G | T | J | F | P | H | A | A | |
| | E | K | 0 | H | P | U | | R | N | T | |
| | Store in rul | A | C | E | R | T | E | V | D | Y | |
| | S | K | | R | Τ | B | M | D | Н | A | |
| | 10.000 | R. | I | S | E | R | M | F | 0 | S | |
| | R | | U | T | A | D | 0 | B | L | | |
| | S | A | D | D | | E | P | A | D | G | |
| Ň | OF | 2D | LIS | ST: | 2. | | | | | | ** |
| 31 | LL | ET | S | | | S | ADI | DLE | E F | PAD | |
| | | TLE | | | | Ρ | OM | ME | L | | |
| ; | | Ή | | | | S | EA | Т | | | |
| | | | | C | | S | KIF | RT | | | |
| | EA | | | | | | | RRL | 1 | | |

NAME

DATE

DRAW YOURSELF ON THE PONY THAT IS BRIDLED AND SADDLED CORRECTLY

